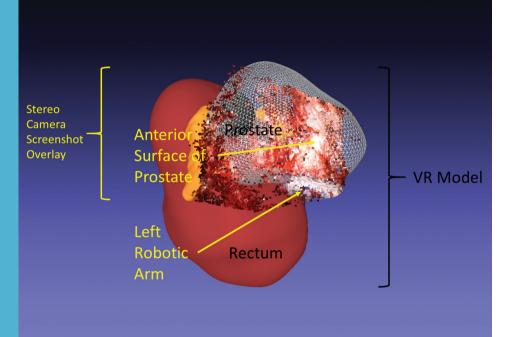
A PEER-REVIEWED BIMONTHLY JOURNAL



JURKISH JOURNAL OF UROLOGY



Sherif Mehralivand, et al. A multiparametric magnetic resonance imaging-based virtual reality surgical navigation tool for robotic-assisted radical prostatectomy.

Page: 357





A PEER-REVIEWED BIMONTHLY JOURNAL

Owner and Responsible Manager

Ates KADIOĞLU

Department of Urology, İstanbul University Istanbul School of Medicine, Istanbul, Turkey ORCID ID: 0000-0002-4239-7638

Editor in Chief

Murat BOZLU

Department of Urology, Mersin University School of Medicine, Mersin, Turkey ORCID ID: 0000-0002-8624-0149

Associate Editors

Andrology (Sexual Medicine and Male Infertility)

Selahittin CAYAN

Department of Urology, Mersin University School of Medicine, Mersin, Turkey ORCID ID: 0000-0003-4784-2208

Endourology

Bhaskar K. SOMANI

Urological Surgery Department, University Hospital Southampton NHS Trust, Southampton, UK ORCID ID: 0000-0002-6248-6478

Emrah YÜRÜK

Department of Urology, Bağcılar Hospital, University of Health Sciences, Istanbul, Turkey ORCID ID: 0000-0002-2343-8828

General Urology

Fikret ERDEMIR

Department of Urology, Gaziosmanpaşa University School of Medicine, Tokat, Turkey ORCID ID: 0000-0002-3744-1681

Neuro/Female Urology

Ömer BAYRAK

Department of Urology, Gaziantep University School of Medicine, Gaziantep, Turkey ORCID ID: 0000-0001-5542-1572

Pediatric Urology

Tavfun Mevlüt OKTAR

Department of Urology, Istanbul University Istanbul School of Medicine, Istanbul, Turkey ORCID ID: 0000-0001-7719-2440

Reconstructive Urology

Abdulmuttalip SIMSEK

Department of Urology, University of Health Sciences Bakırköy Dr. Sadi Konuk Training and Research Hospital, İstanbul, Turkey ORCID ID: 0000-0001-8003-4654

Uro-Oncology

Asıf YILDIRIM

Department of Urology, Istanbul Medeniyet University Göztepe Training and Research Hospital, İstanbul, Turkey ORCID ID: 0000-0002-3386-971X

Biostatistical Editor

Halim İSSEVER

Department of Public Health, İstanbul University İstanbul School of Medicine, Istanbul, Turkey

Türk Üroloji Derneği adına sahibi ve Sorumlu Yazı İşleri Müdürü / Owner and Responsible Manager on behalf of the Turkish Association of Urology Turkey: Ateş Kadıoğlu • Yayın türü / Publication Type: Yerel süreli / Local periodical • Basım yeri / Printed at: Matsis Matbaa Hizmetleri San. ve Tic. Ltd. Şti. Tevfikbey Mah. Dr. Ali Demir Cad. No: 51 Sefaköy, İstanbul, Turkey (+90 212 624 21 11) • Basım tarihi / Printing Date: Eylül 2019 / September 2019 • Türk Üroloji Derneği tarafından yayınlanmaktadır / Published by Turkish Association of Urology of Turkey, Prof. Nurettin Oktem Sok. Lale Palas Apt. No: 18/2, 34382 Sisli, Istanbul (+90 212 232 46 89)



Özlem ÇAKMAK Okan AYDOĞAN İrem DELİÇAY

Address: Büyükdere Cad. No: 105/9 34394 Mecidiyeköy, Şişli-İstanbul, Turkey Phone: +90 212 217 17 00 Fax: +90 212 217 22 92 E-mail: info@avesyayincilik.com



International Editorial Board

Ziya AKÇETİN

Gronau and Erlangen-Nürnberg University, Germany

Peter ALKEN

Department of Urology, Heidelberg Medical School, Ruprect Karls University, Mannhein, Germany

Barış ALTAY

Department of Urology, Ege University School of Medicine, İzmir, Turkey

Dean ASSIMOS

Department of Urology, Alabama University School of Medicine, Alabama, USA

Ali ATAN

Department of Urology, Gazi University School of Medicine, Ankara, Turkey

Gopal H. BADLANI

Long Island Jewish Medical Center, New York, USA

Derya BALBAY

Department of Urology, Koç University Hospital, İstanbul, Turkey

Michael L. BLUTE

Department of Urology, Mayo Clinic, Minnesota, USA

Guy BOGAERT

Department of Urology, UZ Leuven University, Antwerp, Belgium

Collin P. DINNEY

Department of Urology, University of Texas MD Anderson Cancer Center, Houston, Texas, USA

Michael E. DISANTO

Department of Urology, Albert Einstein College of Medicine of Yeshiva University, Bronx, NY, USA

Roger Roman DMOCHOWSKI

Department of Urology, Vanderbilt University Medical Center, Nashville, USA

Shin EGAWA

Department of Urology, Jikei University School of Medicine, Tokyo, Japan

Bülent EROL

İstanbul Medeniyet University Göztepe Training and Research Hospital, İstanbul, Turkey

Randy FAGIN

Texas Institute for Robotic Surgery, Texas, USA

Rüştü Cankon GERMİYANOĞLU

Department of Urology, Ondokuz Mayıs University School of Medicine, Samsun, Turkey

Selçuk GÜVEN

Department of Urology, Medipol Hospital School of Medicine, İstanbul, Turkey

H. Barton GROSSMAN

Department of Urology, University of Texas M. D. Anderson Cancer Center, Houston, TX, USA

Sender HERSCHORN

Department of Urology, University of Toronto, Toronto, Ontario, Canada

Didier JACQMIN

Department of Urology, Hospital Civil, Strasbourg, France

Klaus Peter JUENEMANN

Department of Urology and Paediatric Urology, Keil Campus of University Hospital Schleswig-Holstein, Kiel, Germany

Ateş KADIOĞLU

Department of Urology, İstanbul University İstanbul School of Medicine, İstanbul, Turkey

Muammer KENDİRCİ

Department of Urology, İstinye University School of Medicine, Liv Hospital Ulus, İstanbul, Turkey



Martin KOYLE

Division of Urology, Seattle Children's Hospital, Seattle, WA, USA

Sanjay Balwant KULKARNI

Kulkarni School of Urethral Surgery, Pune, India

Victor NITTI

Department of Urology, School of Medicine, New York University, New York, USA

A. Rahmi ONUR

Department of Urology, Marmara University School of Medicine, Istanbul, Turkey

Athanasios PAPATSORIS

2nd Department of Urology, National and Kapodistrian University of Athens, School of Medicine, Sismanoglio Hospital, Athens, Greece

Anup PATEL

Nationwide Children's Hospital and The Ohio State University College of Medicine Columbus, OH, USA

Louis L. PISTERS

Department of Urology, MD Anderson Cancer Center, Houston, Texas, USA

Hein Van POPPEL

Department of Urology, University Hospitals Leuven, Leuven, Belgium

Glenn PREMINGER

Division of Urologic Surgery, Duke University Medical Center, Durham, NC, USA

Kemal SARICA

Department of Urology, Kafkas University, School of Medicine, Kars, Turkey

Paul F. SCHELLHAMMER

Department of Urology, Eastern Virginia Medical School of Virginia, Norfolk, VA, USA

İlker SEÇKİNER

Department of Urology, Gaziantep University School of Medicine, Gaziantep, Turkey

Ajay K. SINGLA

Department of Urology, Toledo University School of Medicine, Ohio, USA

Hans-Göran TISELIUS

Division of Urology, Department of Science, Intervention and Technology, Karolinska Institute, Stockholm, Sweden

Burak TURNA

Department of Urology, Ege University School of Medicine, İzmir, Turkey

Barış TÜRKBEY

Molecular Imaging Program, National Cancer Institute, National Institutes of Health, Bethesda, MD, USA

Kadir TÜRKÖLMEZ

Department of Urology, Ankara University School of Medicine, Ankara, Turkey

Mustafa USTA

Department of Urology, Akdeniz University School of Medicine, Antalya, Turkey

Ali ÜNSAL

Department of Urology, Gazi University School of Medicine, Ankara, Turkey

Wolfgang WEIDNER


Department of Urology, Justus Liebig University, Giessen, Germany

M. Önder YAMAN

Department of Urology, Ankara University School of Medicine, Ankara, Turkey

Selcuk YÜCEL

Department of Urology, Marmara University School of Medicine, İstanbul, Turkey



AIMS AND SCOPE

Turkish Journal of Urology (Turk J Urol) is the scientific, peer reviewed, open access publication of the Turkish Association of Urology. The journal is a bimonthly publication, published on January, March, May, July, September and November and its publication language is English.

The aim of the Turkish Journal of Urology is to contribute to the literature by publishing scientifically high-quality research articles as well as reviews, editorials, letters to the editor and case reports.

The journal's target audience includes, urology specialists, medical specialty fellows and other specialists and practitioners who are interested in the field of urology.

The editorial and publication processes of the journal are shaped in accordance with the guidelines of the International Committee of Medical Journal Editors (ICMJE), World Association of Medical Editors (WAME), Council of Science Editors (CSE), Committee on Publication Ethics (COPE), European Association of Science Editors (EASE), and National Information Standards Organization (NISO). The journal is in conformity with the Principles of Transparency and Best Practice in Scholarly Publishing (doaj.org/bestpractice).

Turkish Journal of Urology is currently indexed/abstracted by-PubMed Central, Web of Science-Emerging Sources Citation Index, TUBITAK ULAKBIM TR Index, Scopus, HINARI, EBSCO, CINAHL, GALE and ProQuest.

Processing and publication are free of charge with the journal. No fees are requested from the authors at any point throughout the evaluation and publication process. All manuscripts must be submitted via the online submission system, which is available at www.turkishjournalofurology.com. The journal guidelines, technical information, and the required forms are available on the journal's web page.

All expenses of the journal are covered by the Turkish Association of Urology. Potential advertisers should contact the Editorial Office. Advertisement images are published only upon the Editor-in-Chief's approval.

Statements or opinions expressed in the manuscripts published in the journal reflect the views of the author(s) and not the opinions of the Turkish Association of Urology, editors, editorial board, and/or publisher; the editors, editorial board, and publisher disclaim any responsibility or liability for such materials.

All published content is available online, free of charge at www.turkishjournalofurology.com. Printed copies of the journal are distributed to the members of the Turkish Association of Urology, free of charge.

Turkish Association of Urology holds the international copyright of all the content published in the journal.

The journal is printed on an acid-free paper



OPEN ACCESS

Editor in Chief: Murat Bozlu

Address: Mersin Üniversitesi Tıp Fakültesi, Üroloji Anabilim Dalı, Mersin, Turkey

Phone: +90 324 241 00 00 (Extension: 1390)

Fax: +90 324 241 00 98 E-mail: muratbozlu@yahoo.com

Publisher: AVES

Address: Büyükdere Cad., 105/9 34394 Mecidiyeköy, Şişli, İstanbul, Turkey

Phone: +90 212 217 17 00 Fax: +90 212 217 22 92 E-mail: info@avesyayincilik.com Web page: avesyayincilik.com



INFORMATION TO AUTHORS

Turkish Journal of Urology (Turk J Urol) is the scientific, peer reviewed, open access publication of the Turkish Association of Urology. The journal is a bimonthly publication, published on January, March, May, July, September and November and its publication language is English.

The aim of the Turkish Journal of Urology is to contribute to the literature by publishing scientifically high-quality research articles as well as reviews, editorials, letters to the editor and case reports.

The journal's target audience includes, urology specialists, medical specialty fellows and other specialists and practitioners who are interested in the field of urology.

The editorial and publication processes of the journal are shaped in accordance with the guidelines of the International Council of Medical Journal Editors (ICMJE), the World Association of Medical Editors (WAME), the Council of Science Editors (CSE), the Committee on Publication Ethics (COPE), the European Association of Science Editors (EASE), and National Information Standards Organization (NISO). The journal conforms to the Principles of Transparency and Best Practice in Scholarly Publishing (doaj.org/bestpractice).

Originality, high scientific quality, and citation potential are the most important criteria for a manuscript to be accepted for publication. Manuscripts submitted for evaluation should not have been previously presented or already published in an electronic or printed medium. The journal should be informed of manuscripts that have been submitted to another journal for evaluation and rejected for publication. The submission of previous reviewer reports will expedite the evaluation process. Manuscripts that have been presented in a meeting should be submitted with detailed information on the organization, including the name, date, and location of the organization.

Manuscripts submitted to the Turkish Journal of Urology will go through a double-blind peer-review process. Each submission will be reviewed by at least two external, independent peer reviewers who are experts in their fields in order to ensure an unbiased evaluation process. The editorial board will invite an external and independent editor to manage the evaluation processes of manuscripts submitted by editors or by the editorial board members of the journal. The Editor in Chief is the final authority in the decision-making process for all submissions.

An approval of research protocols by the Ethics Committee in accordance with international agreements (World Medical Association Declaration of Helsinki "Ethical Principles for Medical Research Involving Human Subjects," amended in October 2013, www.wma.net) is required for experimental, clinical, and drug studies and for some case reports. If required, ethics committee reports or an equivalent official document will be requested from the authors. For manuscripts concerning experimental research on humans, a statement should be included that shows that written informed consent of patients and volunteers was obtained following a detailed explanation of the procedures that they may undergo. For studies carried out on animals, the measures taken to prevent pain and suffering of the animals should be stated clearly. Information on patient consent, the name of the ethics committee, and the ethics committee approval number should also be stated in the Material and methods section of the manuscript. It is the authors' responsibility to carefully protect the patients' anonymity. For photographs that may reveal the identity of the patients, releases signed by the patient or their legal representative should be enclosed.

All submissions are screened by a similarity detection software (iThenticate by CrossCheck).

In the event of alleged or suspected research misconduct, e.g., plagiarism, citation manipulation, and data falsification/fabrication, the Editorial Board will follow and act in accordance with COPE guidelines.

Each individual listed as an author should fulfill the authorship criteria recommended by the International Committee of Medical Journal Editors

- 1 Substantial contributions to the conception or design of the work; or the acquisition, analysis, or interpretation of data for the work; AND
- 2 Drafting the work or revising it critically for important intellectual content; AND
- 3 Final approval of the version to be published; AND
- 4 Agreement to be accountable for all aspects of the work in ensuring that questions related to the accuracy or integrity



of any part of the work are appropriately investigated and resolved.

In addition to being accountable for the parts of the work he/ she has done, an author should be able to identify which coauthors are responsible for specific other parts of the work. In addition, authors should have confidence in the integrity of the contributions of their co-authors.

All those designated as authors should meet all four criteria for authorship, and all who meet the four criteria should be identified as authors. Those who do not meet all four criteria should be acknowledged in the title page of the manuscript.

Turkish Journal of Urology requires corresponding authors to submit a signed and scanned version of the authorship contribution form (available for download through www.turkishjournalofurology.com) during the initial submission process in order to act appropriately on authorship rights and to prevent ghost or honorary authorship. If the editorial board suspects a case of "gift authorship," the submission will be rejected without further review. As part of the submission of the manuscript, the corresponding author should also send a short statement declaring that he/she accepts to undertake all the responsibility for authorship during the submission and review stages of the manuscript.

Turkish Journal of Urology requires and encourages the authors and the individuals involved in the evaluation process of submitted manuscripts to disclose any existing or potential conflicts of interests, including financial, consultant, and institutional, that might lead to potential bias or a conflict of interest. Any financial grants or other support received for a submitted study from individuals or institutions should be disclosed to the Editorial Board. To disclose a potential conflict of interest, the ICMJE Potential Conflict of Interest Disclosure Form should be filled in and submitted by all contributing authors. Cases of a potential conflict of interest of the editors, authors, or reviewers are resolved by the journal's Editorial Board within the scope of COPE and ICMJE guidelines.

The Editorial Board of the journal handles all appeal and complaint cases within the scope of COPE guidelines. In such cases, authors should get in direct contact with the editorial office regarding their appeals and complaints. When needed, an ombudsperson may be assigned to resolve cases that cannot

be resolved internally. The Editor in Chief is the final authority in the decision-making process for all appeals and complaints.

When submitting a manuscript to the Turkish Journal of Urology, authors accept to assign the copyright of their manuscript to the Turkish Association of Urology. If rejected for publication, the copyright of the manuscript will be assigned back to the authors. Turkish Journal of Urology requires each submission to be accompanied by a Copyright Transfer and Acknowledgement of Authorship Form (available for download at www.turkishjournalofurology.com). When using previously published content, including figures, tables, or any other material in both print and electronic formats, authors must obtain permission from the copyright holder. Legal, financial and criminal liabilities in this regard belong to the author(s).

Statements or opinions expressed in the manuscripts published in Turkish Journal of Urology reflect the views of the author(s) and not the opinions of the editors, the editorial board, or the publisher; the editors, the editorial board, and the publisher disclaim any responsibility or liability for such materials. The final responsibility in regard to the published content rests with the authors.

MANUSCRIPT PREPARATION

The manuscripts should be prepared in accordance with ICMJE-Recommendations for the Conduct, Reporting, Editing, and Publication of Scholarly Work in Medical Journals (updated in December 2018-http://www.icmje.org/icmje-recommendations.pdf). Authors are required to prepare manuscripts in accordance with the CONSORT guidelines for randomized research studies, STROBE guidelines for observational original research studies, STARD guidelines for studies on diagnostic accuracy, PRISMA guidelines for systematic reviews and meta-analysis, ARRIVE guidelines for experimental animal studies, and TREND guidelines for non-randomized public behavior.

Manuscripts can only be submitted through the journal's online manuscript submission and evaluation system, available at www.turkishjournalofurology.com. Manuscripts submitted via any other medium will not be evaluated.

Manuscripts submitted to the journal will first go through a technical evaluation process where the editorial office staff will ensure that the manuscript has been prepared and submitted in accordance with the journal's guidelines. Submissions that do



not conform to the journal's guidelines will be returned to the submitting author with technical correction requests.

Authors are required to submit the following:

- Copyright Transfer and Acknowledgement of Authorship Form and
- ICMJE Potential Conflict of Interest Disclosure Form (should be filled in by all contributing authors)

during the initial submission. These forms are available for download at www.turkishjournalofurology.com.

Preparation of the Manuscript

Title page: A separate title page should be submitted with all submissions and this page should include:

- The full title of the manuscript as well as a short title (running head) of no more than 50 characters.
- Name(s), affiliations, and highest academic degree(s) of the author(s),
- Grant information and detailed information on the other sources of support,
- Name, address, telephone (including the mobile phone number) and fax numbers, and email address of the corresponding author,
- Acknowledgment of the individuals who contributed to the preparation of the manuscript but who do not fulfill the authorship criteria.

Abstract: An abstract should be submitted with all submissions except for Letters to the Editor. Submitting a Turkish abstract is not compulsory for international authors. The abstract of Original Articles should be structured with subheadings (Objective, Material and methods, Results, and Conclusion). Please check Table 1 below for word count specifications.

Keywords: Each submission must be accompanied by a minimum of three to a maximum of six keywords for subject indexing at the end of the abstract. The keywords should be listed in full without abbreviations. The keywords should be selected from the National Library of Medicine, Medical Subject Headings database (https://www.nlm.nih.gov/mesh/MBrowser.html).

Manuscript Types

Original Articles: This is the most important type of article since it provides new information based on original research.

The main text of original articles should be structured with Introduction, Material and methods, Results, and Discussion subheadings. Please check Table 1 for the limitations for Original Articles.

Statistical analysis to support conclusions is usually necessary. Statistical analyses must be conducted in accordance with international statistical reporting standards (Altman DG, Gore SM, Gardner MJ, Pocock SJ. Statistical guidelines for contributors to medical journals. Br Med J 1983: 7; 1489-93). Information on statistical analyses should be provided with a separate subheading under the Materials and Methods section and the statistical software that was used during the process must be specified.

Units should be prepared in accordance with the International System of Units (SI).

Editorial Comments: Editorial comments aim to provide a brief critical commentary by reviewers with expertise or with high reputation in the topic of the research article published in the journal. Authors are selected and invited by the journal to provide such comments. Abstract, Keywords, and Tables, Figures, Images, and other media are not included.

Review Articles: Reviews prepared by authors who have extensive knowledge on a particular field and whose scientific background has been translated into a high volume of publications with a high citation potential are welcomed. These authors may even be invited by the journal. Reviews should describe, discuss, and evaluate the current level of knowledge of a topic in clinical practice and should guide future studies. The main text should contain Introduction, Clinical and Research Consequences, and Conclusion sections. Please check Table 1 for the limitations for Review Articles.

Case Reports: There is limited space for case reports in the journal and reports on rare cases or conditions that constitute challenges in diagnosis and treatment, those offering new therapies or revealing knowledge not included in the literature, and interesting and educative case reports are accepted for publication. The text should include Introduction, Case presentation, and Discussion subheadings. Please check Table 1 for the limitations for Case Reports.

Letters to the Editor: This type of manuscript discusses important parts, overlooked aspects, or lacking parts of a previously



published article. Articles on subjects within the scope of the journal that might attract the readers' attention, particularly educative cases, may also be submitted in the form of a "Letter to the Editor." Readers can also present their comments on the published manuscripts in the form of a "Letter to the Editor." Abstract, Keywords, and Tables, Figures, Images, and other media should not be included. The text should be unstructured. The manuscript that is being commented on must be properly cited within this manuscript.

Table. Limitations for each manuscript type								
Type of manuscript	Author Limit*	Word limit	TANDULENCE	Reference limit	Table limit	Figure limit		
Original Article	6	3500	250 (Structured)	30	6	7 or total of 15 images		
Review Article	2	5000	250	50	6	10 or total of 20 images		
Case Report	4	1500	200	15	No tables	10 or total of 20 images		
Letter to the Editor	4	500	No abstract	5	No tables	No media		

 * If the number authors exceeds the limits, correspondent author should contact Editorial Office with a completed 'Authorship Contribution Letter'.

Tables

Tables should be included in the main document, presented after the reference list, and they should be numbered consecutively in the order they are referred to within the main text. A descriptive title must be placed above the tables. Abbreviations used in the tables should be defined below the tables by footnotes (even if they are defined within the main text). Tables should be created using the "insert table" command of the word processing software and they should be arranged clearly to provide easy reading. Data presented in the tables should not be a repetition of the data presented within the main text but should be supporting the main text.

Figures and Figure Legends

Figures, graphics, and photographs should be submitted as separate files (in TIFF or JPEG format) through the submission system. The files should not be embedded in a Word document or the main document. When there are figure subunits, the subunits should not be merged to form a single image. Each subunit

should be submitted separately through the submission system. Images should not be labeled (a, b, c, etc.) to indicate figure subunits. Thick and thin arrows, arrowheads, stars, asterisks, and similar marks can be used on the images to support figure legends. All information that may indicate an individual or institution should be omitted from the submitted images to ensure a blind evaluation process. The minimum resolution of each submitted figure should be 300 DPI. To prevent delays in the evaluation process, all submitted figures should be clear in resolution and large in size (minimum dimensions: 100×100 mm). Figure legends should be listed at the end of the main document.

All acronyms and abbreviations used in the manuscript should be defined at first use, both in the abstract and in the main text. The abbreviation should be provided in parentheses following the definition.


When a drug, product, hardware, or software program is mentioned within the main text, product information, including the name of the product, the producer of the product, and city and the country of the company (including the state if in USA), should be provided in parentheses in the following format: "Discovery St PET/CT scanner (General Electric, Milwaukee, WI, USA)"

All references, tables, and figures should be referred to within the main text, and they should be numbered consecutively in the order they are referred to within the main text.

Limitations, drawbacks, and the shortcomings of original articles should be mentioned in the Discussion section before the conclusion paragraph.

References

While citing publications, preference should be given to the latest, most up-to-date publications. Authors should avoid using references that are older than ten years. The limit for the old reference usage is 15% in the journal. If an ahead-of-print publication is cited, the DOI number should be provided. Authors are responsible for the accuracy of references. References should be cited in brackets within the main text. Journal titles should be abbreviated in accordance with the journal abbreviations in Index Medicus/MEDLINE/PubMed. When there are six or fewer authors, all authors should be listed. If there are seven or more authors, the first six authors should be listed followed by "et al." In the main text of the manuscript, references should be cited



using Arabic numbers in square brackets and superscript characters. The reference styles for different types of publications are presented in the following examples.

Journal Article: Sezen SF, Lagoda G, Burnett AL. Role of immunophilins in recovery of erectile function after cavernous nevre injury. J Sex Med 2009;6:340-6.

Book Section: Suh KN, Keystone JS. Malaria and babesiosis. Gorbach SL, Barlett JG, Blacklow NR, editors. Infectious Diseases. Philadelphia: Lippincott Williams; 2004.p.2290-308.

Books with a Single Author: Sweetman SC. Martindale the Complete Drug Reference. 34th ed. London: Pharmaceutical Press; 2005.

Editor(s) as **Author**: Huizing EH, de Groot JAM, editors. Functional reconstructive nasal surgery. Stuttgart-New York: Thieme; 2003.

Conference Proceedings: Bengisson S. Sothemin BG. Enforcement of data protection, privacy and security in medical informatics. In: Lun KC, Degoulet P, Piemme TE, Rienhoff O, editors. MEDINFO 92. Proceedings of the 7th World Congress on Medical Informatics; 1992 Sept 6-10; Geneva, Switzerland. Amsterdam: North-Holland; 1992. pp.1561-5.

Scientific or Technical Report: Cusick M, Chew EY, Hoogwerf B, Agrón E, Wu L, Lindley A, et al. Early Treatment Diabetic Retinopathy Study Research Group. Risk factors for renal replacement therapy in the Early Treatment Diabetic Retinopathy Study (ETDRS), Early Treatment Diabetic Retinopathy Study Kidney Int: 2004. Report No: 26.

Thesis: Yılmaz B. Ankara Üniversitesindeki Öğrencilerin Beslenme Durumları, Fiziksel Aktiviteleri ve Beden Kitle İndeksleri Kan Lipidleri Arasındaki İlişkiler. H.Ü. Sağlık Bilimleri Enstitüsü, Doktora Tezi. 2007.

Manuscripts Accepted for Publication, Not Published Yet: Slots J. The microflora of black stain on human primary teeth. Scand J Dent Res. 1974.

Epub Ahead of Print Articles: Cai L, Yeh BM, Westphalen AC, Roberts JP, Wang ZJ. Adult living donor liver imaging. Diagn

Interv Radiol. 2016 Feb 24. doi: 10.5152/dir.2016.15323. [Epub ahead of print].

Manuscripts Published in Electronic Format: Morse SS. Factors in the emergence of infectious diseases. Emerg Infect Dis (serial online) 1995 Jan-Mar (cited 1996 June 5): 1(1): (24 screens). Available from: URL: http://www.cdc.gov/ncidodlElD/cid.htm.

REVISIONS

When submitting a revised version of a paper, the author must submit a detailed "Response to the reviewers" that states point by point how each issue raised by the reviewers has been covered and where it can be found (each reviewer's comment, followed by the author's reply and line numbers where the changes have been made) as well as an annotated copy of the main document. Revised manuscripts must be submitted within 30 days from the date of the decision letter. If the revised version of the manuscript is not submitted within the allocated time, the revision option may be canceled. If the submitting author(s) believe that additional time is required, they should request this extension before the initial 30-day period is over.

Accepted manuscripts are copy-edited for grammar, punctuation, and format. Once the publication process of a manuscript is completed, it is published online on the journal's webpage as an ahead-of-print publication before it is included in its scheduled issue. A PDF proof of the accepted manuscript is sent to the corresponding author and their publication approval is requested within 2 days of their receipt of the proof.

Editor in Chief: Murat Bozlu

Address: Mersin Üniversitesi Tıp Fakültesi, Üroloji Anabilim

Dalı, Mersin, Turkey

Phone: +90 324 241 00 00 (Extension: 1390)


Fax: +90 324 241 00 98 E-mail: muratbozlu@yahoo.com

Publisher: AVES

Address: Büyükdere Cad., 105/9 34394 Mecidiyeköy, Şişli,

İstanbul, Turkey

Phone: +90 212 217 17 00 Fax: +90 212 217 22 92 E-mail: info@avesyayincilik.com Web page: avesyayincilik.com



CONTENTS

INVITED REVIEWS

Urooncology	
Imaging modalities aiding nerve-sparing during radical prostatectomy Adil Jaulim, Abdüllatif Aydın, Farheen Ebrahim, Kamran Ahmed, Oussama Elhage, Prokar Dasgupta	325
Female Urology	
The current state and the future of robotic surgery in female pelvic medicine and reconstructive surgery Rachael D. Sussman, Benoit Peyronnet, Benjamin M. Brucker	331
ORIGINAL ARTICLES	
Sexual Medicine and Male Infertility	
Comparison of outcomes in malignant vs. non-malignant ischemic priapism: 12-year experience from a tertiary center	340
Manoj Kumar, Gaurav Garg, Ashish Sharma, Siddharth Pandey, Manmeet Singh, Satya Narayan Sankhwar	
Urooncology	
Surgical management of renal cell carcinoma with associated tumor thrombus extending into the inferior vena cava: A 10-year single-center experience Ramazan Topaktaş, Ahmet Ürkmez, Emre Tokuç, Rıdvan Kayar, Hüseyin Kanberoğlu, Metin İshak Öztürk	345
Is liquid-based cytology an alternative to conventional cytology for detection of malignant cells in urine of bladder cancer? Eastern Indian prospective observational study Kunal Kapoor, Chhanda Datta, Dilip Kumar Pal	351
Endourology	
A multiparametric magnetic resonance imaging-based virtual reality surgical navigation tool for robotic-assisted radical prostatectomy	357
Sherif Mehralivand, Abhishek Kolagunda Kai Hammerich Vikram Sabarwal Stephanie Harmon, Thomas Sand Samuel Gold, Graham Hale, Vladimir Valera Romero Jonathan Bloom, Maria J. Merino, Bradford J. Wood, Chandra Kambhamettu, Peter L. Choyke, Peter A. Pinto, Barış Türkbey	ord,
Management of Indiana pouch stones through a percutaneous approach: A single center experience Mesut Öztürk, John C. McDermott, Paul F. Laeseke, Stephen Y. Nakada, Sean P. Hedican, Sara L. Best, Mark G. Kleedehn	366
General Urology	
Routine prophylactic ureteral stenting before cytoreductive surgery and hyperthermic intraperitoneal	372

Paola Fugazzola, Federico Coccolini, Matteo Tomasoni, Enrico Cicuttin, Maria Grazia Sibilla, Francesca Gubbiotti,

Andrea Lippi, Mario Improta, Giulia Montori, Marco Ceresoli, Michele Pisano, Luca Ansaloni

chemotherapy: Safety and usefulness from a single-center experience



CONTENTS

Female Urology Prospective randomized comparison of repairing vesicovaginal fistula with or without the interposition flap: Result from a tertiary care Institute in Northern India Vishwajeet Singh, Seema Mehrotra, Ankur Bansal, Asif Akhtar, Rahul Janak Sinha	377
SHORT COMMUNICATION	
History of Urology Understanding the genital diseases of Ancient Anatolia in the light of the inscribed male genital offerings presented to gods Ekrem Güner, Kamil Gökhan Şeker, Osman Özdemir	384
CASE REPORTS	
Urooncology A yellow-colored lipomatous lesion of the bladder: An unorthodox finding seen upon investigation for microscopic hematuria Jad Ahmad Degheili, Gerges D. Bustros, Jose M. El-Asmar, Rami W. Nasr	389
Aggressive treatment for urothelial cancer-complete urinary tract extirpation: Operative feasibility in two cases Murat Akand, Özcan Kılıç, İsmail Harmankaya, Pınar Karabağlı, Çağdaş Yavaş, Özlem Ata	393
Pediatric Urology First report of urethroscrotal fistula in patients under 5 years of age presenting as recurrent scrotal swelling Shirin Sayyahfar, Mohammad Karbalaee, Nazanin Sarejloo, Majid Karoobi	398



EDITORIAL

Dear Colleagues,

We greet you with our September 2019 issue.

Scientific journals exist as long as scientific articles are being submitted and published. In other words, scientific articles are the lifeblood of scientific journals, and these journals cannot survive without scientific articles. As I have quoted in my previous editorials from Gerard Piel: "without publication, science is dead." In addition to article submissions, the interest of the researchers and accessibility are also crucial for a journal's success. In this respect, the Turkish Journal of Urology is indexed in PubMed Central, Emerging Sources Citation Index, and Scopus. Also, our journal is included in "Urology Green List" (https://urologygreenlist.wordpress.com), which provides a recommended journal list for urology submissions.

For publication of manuscripts submitted to scientific journals, there are several stages such as the Editorial Board's evaluation and peer-review. After passing through these stages, authors usually get the decision for their manuscripts as "accept, revise, or reject." In this process, peer- review is one of the most important stages that determine the fate of a manuscript. As the Turkish Journal of Urology team, we would like to express our gratitude to all the supporters and reviewers who have devoted and spent their considerable time in reviewing these manuscripts, along with the scientists who have submitted their research to our journal. As announced on our website, the Turkish Journal of Urology has started to use the Publons system, which keeps review records. In this way, the reviewer's evaluations are verified, and a scholarly network is established among reviewers worldwide.

When submitting their research, authors consider important metric values such as Impact Factor and CiteScore. The metric values of the Turkish Journal of Urology have increased thanks to the journal's availability in the above-mentioned indices and its accessibility. In this regard, we would like to thank all the researchers who have contributed to the journal's success both by their submissions and especially citations to our published articles.

This year, the 28th National Congress of Urology 2019 will be held in Antalya/Turkey between 10-13 October 2019. Same as the last year, the best 50 submissions will be published in the Turkish Journal of Urology as a special issue. Our journal is eagerly waiting for your valuable submissions with high scientific quality that you have meticulously prepared.

Best Regards,

Prof. Dr. Murat Bozlu Editor in Chief