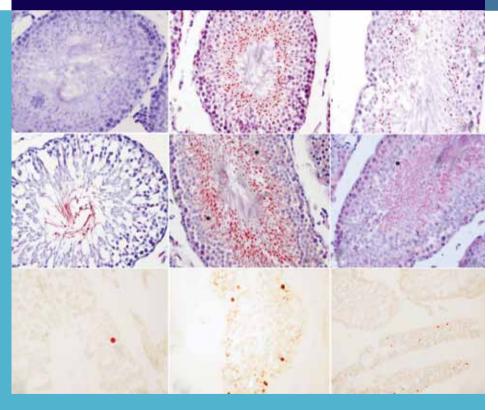
THE SINNING WITH NEAR CONTROL TO THE WITH METCH TO THE SOLO THE SO

A PEER-REVIEWED QUARTERLY JOURNAL



JURKISH JOURNAL OF UROLOGY











Owner

Ates KADIOĞLU

Department of Urology, Faculty of Medicine, İstanbul University, İstanbul, Turkey

Editor in Chief and Responsible Manager

M. Önder YAMAN

Department of Urology, Faculty of Medicine, Ankara University, Ankara, Turkey

Associate Editors

Murat BOZLU

Department of Urology, Faculty of Medicine, Mersin University, Mersin, Turkey

Önder CANGÜVEN

Department of Urology, Hamad Medical Corporation, Doha, Qatar

A. Rahmi ONUR

Department of Urology, Faculty of Medicine, Marmara University, Istanbul, Turkey.

Y. Tarkan SOYGÜR

Department of Urology, Faculty of Medicine, Ankara University, Ankara, Turkey

Öner ŞANLI

Department of Urology, Faculty of Medicine, İstanbul University, İstanbul, Turkey

Burak TURNA

Department of Urology, Faculty of Medicine, Ege University, İzmir, Turkey

Biostatistical Editor

Yasemin YAVUZ GENÇ

Department of Urology, Faculty of Medicine, Ankara University, Ankara, Turkey

English Language Advisor Urologist, and Medical Translator: Gürkan KAZANCI




İbrahim KARA

Ayşegül BOYALI

Betül ÇİMEN

Address: Büyükdere Cad. No: 105/9 34394 Mecidiyeköy, Şişli-İstanbul, Turkey Phone: +90 212 217 17 00 Fax: +90 212 217 22 92 E-mail: info@avesyayincilik.com

Basım Tarihi: Kasım 2014 Basım Yeri: ADA Ofset Matbaacılık Tic. Ltd. Şti., Litros Yolu 2. Matbaacılar S. E Blok No: (ZE2) 1. Kat Topkapı, İstanbul



Editorial Board

Per-Ander ABRAHAMSSON

Department of Urology, Faculty of Medicine, Malmö University, Malmö, Sweden

Ziya AKÇETİN

Gronau and Erlangen-Nürnberg University, Germany

Peter ALKEN

Department of Urology, Heidelberg Medical School, Ruprect Karls University, Mannhein, Germany

Barış ALTAY

Department of Urology, Faculty of Medicine, Ege University, İzmir, Turkey

Haluk ANDER

Department of Urology, Faculty of Medicine, İstanbul University, İstanbul, Turkey

Dean ASSIMOS

Department of Urology, Faculty of Medicine, Alabama University, Alabama, USA

Ali ATAN

Department of Urology, Faculty of Medicine, Gazi University, Ankara, Turkey

Gopal H. BADLANI

Long Island Jewish Medical Center, New York, USA

Derya BALBAY

Department of Urology, İstanbul Memorial Hospital, İstanbul, Turkev

Murad BASAR

Department of Urology, İstanbul Memorial Hospital, İstanbul, Turkey

Michael L. BLUTE

Department of Urology, Mayo Clinic, Minnesota, USA

Guy BOGAERT

Department of Urology, UZ Leuven University, Antwerp, Belgium

Selahittin ÇAYAN

Department of Urology, Faculty of Medicine, Mersin University, Mersin, Turkey

Serdar DEĞER

Paracelsus Krankenhaus Ostfildern, Germany

Collin P. DINNEY

Department of Urology, University of Texas MD Anderson Cancer Center, Houston, Texas, USA

Michael E. DISANTO

Department of Urology, Albert Einstein College of Medicine of Yeshiva University, Bronx, NY, USA

Bob DJAVAN

Department of Urology, NYU Langone Medical Center, New York, USA

Shin EGAWA

Department of Urology, Jikei University School of Medicine, Tokyo, Japan

Fikret ERDEMİR

Department of Urology, Faculty of Medicine, Gaziosmanpaşa University, Tokat, Turkey

Tibet ERDOĞRU

Department of Urology, Memorial Ataşehir Hospital, İstanbul, Turkey

Randy FAGIN

Texas Institute for Robotic Surgery, Texas, USA

John M. FITZPATRICK

Department of Urology, Mater Misericordiae University, Dublin, Ireland

Rüştü Cankon GERMİYANOĞLU

Department of Urology, Faculty of Medicine, Ondokuz Mayıs University, Samsun, Turkey

H. Barton GROSSMAN

Department of Urology, University of Texas M. D. Anderson Cancer Center, Houston, TX, USA

Sender HERSCHORN

Department of Urology, University of Toronto, Toronto, Ontario, Canada

Didier JACQMIN

Department of Urology, Hospital Civil, Strasbourg, France



Klaus Peter JUNEMANN

Department of Urology and Paediatric Urology, Keil Campus of University Hospital Schleswig-Holstein, Kiel, Germany

Ateş KADIOĞLU

Department of Urology, Faculty of Medicine, İstanbul University, İstanbul, Turkey

Muammer KENDİRCİ

Department of Urology, İstanbul LİV Hospital, İstanbul, Turkey

Alim KOSAR

Department of Urology, Isparta Medical Park Hospital, Isparta, Turkey

Martin KOYLE

Division of Urology, Seattle Children's Hospital, Seattle, WA, USA

Michael MARBERGER

Department of Urology, Vienna Medical University, Vienna, Austria

Ahmet Yaser MÜSLÜMANOĞLU

Department of Urology, Ministry Health Bağcılar Education and Research Hospital, Bağcılar, Turkey

Victor NITTI

Department of Urology, Faculty of Medicine, New York University, New York, USA

Yaşar ÖZGÖK

Department of Urology, Gülhane Military Medical Academy, Ankara, Turkey

Anup PATEL

Nationwide Children's Hospital and The Ohio State University College of Medicine Columbus, OH, USA

Louis L. PISTERS

Department of Urology, MD Anderson Cancer Center, Houston, Texas, USA

Hein Van POPPEL

Department of Urology, University Hospitals Leuven, Leuven, Belgium

Glenn PREMINGER

Division of Urologic Surgery, Duke University Medical Center, Durham, NC, USA

Kemal SARICA

Department of Urology, Lütfi Kırdar Kartal Teaching and Research Hospital, İstanbul, Turkey

Sena F. SEZEN

Department of Pharmacology, Faculty of Medicine, Karadeniz Technical University, Trabzon, Turkey

Ajay K. SINGLA

Department of Urology, Faculty of Medicine, Toledo University, Ohio, USA

Andrea TASCA

Department of Urology, San Bortolo Hospital, Vicenza, Italy

Ali İhsan TASCI

Department of Urology, Bakırköy Dr. Sadi Konuk Education Hospital, İstanbul, Turkey

Hans-Göran TISELIUS

Department of Surgery, University Hospital, Linköping, Sweden

Murat TUNC

Department of Urology, Faculty of Medicine, İstanbul University, İstanbul, Turkey

Kadir TÜRKÖLMEZ

Department of Urology, Faculty of Medicine, Ankara University, Ankara, Turkey

Mustafa USTA

Department of Urology, Faculty of Medicine, Akdeniz University, Antalya, Turkey

Ali ÜNSAL

Department of Urology, Faculty of Medicine, Gazi University, Ankara, Turkey

Ayhan VERİT


Department of Urology, Fatih Sultan Mehmet Education and Research Hospital, İstanbul, Turkey

Wolfgang WEIDNER

Department of Urology, Justus Liebig University, Giessen, Germany

Selçuk YÜCEL

Department of Urology, Faculty of Medicine, Akdeniz University, Antalya, Turkey



AIMS AND SCOPE

Turkish Journal of Urology is the scientific, open access and official publication of the Turkish Association of Urology which is being published 4 issues per year; in March, June, September and December.

The aim of the Turkish Journal of Urology is to publish scientifically high-quality research articles. In addition, reviews, editorials, letters to the editor and case reports are also being accepted.

The Turkish Journal of Urology is an international journal, based on the independent and unbiased peer-review principles. The journal's publication language is English. Articles are being reviewed according to the 'double-blind' review system, in which, both the advisors and the authors are blinded. Accepted manuscripts are edited by American Journal Experts.

The target group of the Turkish Journal of Urology is the urology specialists, medical specialty fellows and other specialists and practitioners who are interested in the science of urology.

"Editorial Board Guidelines" including Turkish Journal of Urology's working system and principles is available on journal's website.

Turkish Journal of Urology is indexed in Scopus, CINAHL, Gale/Cengage Learning, EBSCO, DOAJ, ProQuest, Index Copernicus and TUBİTAK ULAKBİM Medical Database.

Subscription

The annual printed material subscription cost of the Turkish Journal of Urology is 50 Euros, and is being distributed free to the members of the Turkish Association of Urology. The full texts of all the articles are being issued free online at www. turkishjournalofurology.com. Those who want to subscribe to the journal should apply to the Turkish Society of Urology.

Address: Prof. Nurettin Oktem Sok. Lale Palas Apt. No: 18/2, 34382 Sisli, Istanbul

Phone: +90 212 232 46 89 Fax: +90 212 233 98 04 E-mail: uroturk@uroturk.org.tr

Permissions and Advertisements

Applications for permissions and advertisements should be made to the Editorial Office.

Informations for the Authors

Instructions for authors are available on the pages of the journal and in the following link: www.turkishjournalofurology.com

Responsibility of the Authors

All opinions and reports within the articles that are published in the Turkish Journal of Urology are the personal opinions of author(s), not the opinions of editors, editorial board or the publisher. The Turkish Association of Urology, editor, editorial board and the publisher do not accept any responsibility for the articles. Acid-free paper is being used in the Turkish Journal of Urology.



INFORMATION TO AUTHORS

Turkish Journal of Urology is a peer-reviewed journal published by the Turkish Society of Urology. The Journal publishes original articles, case reports, reviews, editorial comments, letters to the editor, guidelines, visual urology (as DVD) and abstracts of materials presented at national urology meetings, pertaining to the field of urologic diseases. Turkish Journal of Urology is published four times a year and its publication language is English.

Manuscripts should be prepared in accordance with ICMJE-Recommendations for the Conduct, Reporting, Editing and Publication of Scholarly Work in Medical Journals (updated in August 2013 - http://www.icmje.org/icmje-recommendations.pdf). A manuscript will be considered only with the understanding that it is an original contribution that has not been published elsewhere. Before the peer-review process, all submissions are first reviewed by the editor. At the final stage of publication, a comprehensive copy-editing is undertaken for accuracy and clarity, after which galley proofs are sent to the authors for approval.

Authors are responsible for the content of the submitted material. All authors should sign a written consent indicating that they have seen and approved the final version of the manuscript. At the time galley proofs are sent, the authors are required to fill in a form covering authorship contributions, whether any conflict of interest issue exists, and transfer of copyright to the Journal.

Manuscripts reporting the results of experimental studies on human subjects must include a statement that the study protocol was approved by the ethics committee of the institution and informed consent of the subjects was obtained after the nature of the procedure(s) had been fully explained. The authors are strongly requested to send the approval of the ethics committee together with the manuscript. In addition, manuscripts on animal studies should describe procedures indicating the steps taken to eliminate pain and suffering. Authors are advised to comply with internati-

onally accepted guidelines including the Helsinki Declaration, and guidelines for Good Clinical Practice and Good Laboratory Practice and state such compliance in their manuscripts.

Manuscripts should not exceed word limits set by the Journal (including abstract, material and methods, results, and discussion; excluding references, tables/ figures, and legends), that is, 3000 words for original articles, 1500 words for case reports reports, and 5000 words for reviews. The maximum number of tables and figures (total) should be 6 regardless of type of manuscript. Abstracts should not exceed 250 words. Author(s), the title of the paper and subtitles should be in Times New Roman, bold, 12 pt. Body text should be in Times New Roman, 12 pt. Authorship should be based only on substantial contributions that meet the authorship criteria.

Manuscript submission

All manuscripts should be submitted via the on-line system of the Journal at http://www.journalagent.com/uroloji/. Instructions for submissions can be found at http://www.journalagent.com/uroloji/.

Manuscript preparation

Manuscripts should be typeset on a standard A4 page layout, with 2.5 cm (1 inch) margins on each side of the page, with double-line spacing and each page numbered consecutively.

Parts of the manuscript should be arranged in the following order: (i) The title is in English (and alsoTurkish for Turkish authors), (full names of the authors, institution address (Authors' affiliations must be the institutions where the research presented in the article took place), telephone and fax numbers, and e-mail address will be submitted at steps 3, 4 and 5 of Journal Agent webpage, should NOT be written in main text); (ii) English (and also Turkish for Turkish authors) abstracts; (iii) Introduction; (iv) Material and methods; (v) Results; (vi) Discussion; (vii) References. Any footnote concerning previous presentations or funding of the manuscript should be placed on the title page.



Although *Turkish Journal of Urology* does not specifically limit the number of authors in original articles (except for review and case report articles that number of authors should be limited to 2 and 4, respectively), articles submitted with an unusual number (more than 6) of authors invite scrutiny by editors and reviewers for clear justification for the presence of each person on the authorship list. If the number authors is more than six, correspondent author should upload an 'Authorship Contribution Letter' for the contribution of each author.

The body of the text can be appropriately subtitled. Case reports should be presented under the titles Introduction, Case report, and Discussion. To facilitate reading, reviews can be appropriately subtitled.

Abstracts: Abstracts should have the following structure: Objectives, Material and methods, Results, and Conclusion. Abstracts for case reports and reviews should be unstructured.

Keywords: Three to five keywords (in alphabetical order) can be submitted. Index Medicus Medical Subjects Headings (MeSH) can be used for this purpose (web page: http://www.ncbi.nlm.nih.gov/pubmed/).

Material and methods: This section should give information with adequate details on the institution the study was conducted, dates for the study period, patients' characteristics, methods, and how patients were selected. A clear description of the statistical methods should also be given.

Results: This section should give findings in detail, supported by illustrations and tables. The authors should avoid repeating data in the text that are already presented in tables and illustrations.

Discussion: It should mainly rely on the conclusions derived from the results of the study, with appropriate citations from the most recent research. At the end of the Discussion, any contribution that is not related to authorship can be mentioned under the title Acknowledgements.

Use of abbreviations should be limited to the most standard ones.

Figures and tables: Illustrations and tables accompanying the text should be uploaded on-line. The format of illustration files can be JPEG or TIFF. Tables and figure legends should be double-spaced on separate pages. Both tables and illustrations should be numbered with arabic numerals in the order in which they appear in the text. Microscopic photographs should include information on staining and magnification. Full terms for abbreviations should be listed under tables and figures.

References: References should be numbered as superscript number in the order in which they are mentioned in the text (e.g. "... technique described by Burnett et al.^[1] "). Unpublished data or personal communications should not be used. Direct use of references is strongly recommended and the author may be asked to provide full-text of cited references. Journal titles should be abbreviated according to the Index Medicus; otherwise, the full tittle of the journal should be given. All authors if six or fewer should be listed; otherwise, the first six and "et al." should be written. The style and punctuation should follow the formats outlined below:

Journal: Sezen SF, Lagoda G, Burnett AL. Role of immunophilins in recovery of erectile function after cavernous nevre injury. J Sex Med 2009;6:340-6.

Book: Kratz AR. Physiology of the kidney. 3rd ed. Philadelphia:Lippincott Williams & Wilkins; 2000.

Chapter in a book: Anderson JL, Muhlestein JB. The role of infection. In: Theodor P, editor. Extracorporeal ureteric stenting during laparoscopic pyeloplasty. Philadelphia: W. B. Saunders; 2003. p. 88-107.

When necessary, manuscripts submitted will be edited and corrected by the Editorial Board without altering the original content. Reprints are not provided after the publication.



CONTENTS

ORIGINAL ARTICLES

Laparoscopy

Outcomes of robot-assisted laparoscopic transperitoneal pyeloplasty procedures: a series of 18 patients	193
Kemal Ener, Serkan Altınova, Abdullah Erdem Canda, Muhammet Fuat Özcan, Erem Asil, Emre Ürer,	
Ali Fuat Atmaca, Ziya Akbulut	

Andrology

Apoptosis in testicular tissue of rats after vasectomy: evaluation of eNOS, iNOS immunoreactivities	199
and the effects of ozone therapy	
Serhan Alpcan, Halil Başar, Tolga Reşat Aydos, Oğuz Kul, Üçler Kısa, Murad Mehmet Başar	

Comparison of patient satisfaction rates for the malleable and two piece-inflatable penile prostheses	207
Hakan Kılıçarslan, Yurdaer Kaynak, Kaan Gökcen, Burhan Coşkun, Onur Kaygısız	

Endourology

Previous shock-wave lithotripsy treatment does not impact the outcomes of flexible ureterorenoscopy	y 21°
Emrah Yürük, Murat Binbay, Tolga Akman, Faruk Özgör, Yalcın Berberoğlu, Ahmet Yaser Müslümanoğ	lu

General Urology

Retrospective evaluation of urological admissions to emergency service of a training and	216
research hospital	
Ramazan Topaktaş, Selçuk Altın, Cemil Aydın, Ali Akkoç, Yakup Yılmaz	

Pediatric Urology

Montelukast prevents testes against ischemia-reperfusion injury through suppression of iNOS expression	22′
Mesrur Selçuk Sılay, Hale Toklu, Ayşim Özağarı, Mustafa Aydın, Şermin Tetik, Göksel Şener,	
Cengiz Miroğlu, Muammer Kendirci	

REVIEW

Urooncology


What are the currently available and in development molecular markers for bladder cancer?	228
Will they prove to be useful in the future?	
Mohamed Ismat Abdulmajed, Eyüp Burak Sancak, Berkan Reşorlu, Gydhia Zuhair Al-chalaby	



CONTENTS

INVITED REVIEW

Female Urology Pubovaginal sling materials and their outcomes Ömer Bayrak, David Osborn, William Stuart Reynolds, Roger Roman Dmochowski	233
CASE REPORTS	
Laparoscopy Laparoscopic pyelolithotomy in a horseshoe kidney Erkan Ölçücüoğlu, Ahmet Çamtosun, Sait Biçer, Ahmet Murat Bayraktar	240
Endourology An unusual complication of a double-J ureteral stent: renal parenchymal perforation in a solitary kidney Umut Gönülalan, Murat Akand, Eray Hasırcı, Murat Koşan	245
General Urology Unusual foreign body in the vesico-urethral; 195 cm liquid pipe Doğukan Sökmen, Buğra Doğukan Törer, Taner Kargı, Abdullah Hızır Yavuzsan, Selçuk Şahin, Volkan Tuğcu	248
Female Urology Vesicouterine fistula, a rare cause of genitourinary fistula Muhammet Şahin Bağbancı, Mustafa Levent Emir, Mümtaz Dadalı, Ayhan Karabulut	251
Subject Index	255
Author Index	257
Reviewer List	259



EDITORIAL

Dear Colleagues,

In the middle of the academic year after a very busy beginning, we are happy to present you the latest issue of the journal. After pre-approval of our journal by the PubMed Central, we are working intensively with our Publisher. After uploading of the manuscripts to the PubMed system and completion of technical testing of XML files by the NLM, the agreement to be signed between the NLM and Turkish Association of Urology will be followed by uploading of the entire archive containing full text manuscripts in English to the PubMed system as from March 2013 issue after which our readers will be able to access our journal via searching PubMed database. With our publishing company, we expect this will take some time until this spring.

Our application to SCIE is in evaluation process and we hope to hear evaluation result by the end of the summer season.

Along with the happiness we feel about having brought our journal to the current level, we also feel responsible to be permanent and sustain scientific progress. From this point of view, we are looking forward to receive your national or international qualified-original manuscripts. We show a maximum effort to evaluate and conclude submitted manuscripts as fast as possible. The manuscripts with valuable scientific content and qualified reading fluency are more likely to receive citation and increase our impact factor.

I request you to maintain and increase your scientific support and hope you all the best.

Best Regards

Dr. Önder Yaman