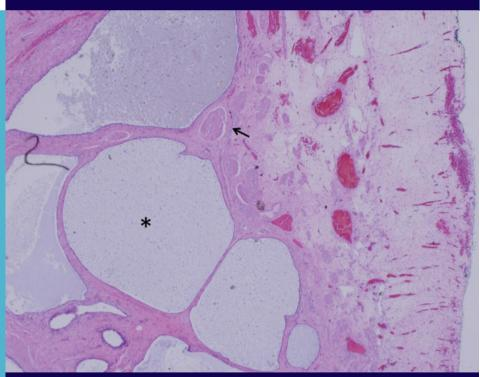
A PEER-REVIEWED QUARTERLY JOURNAL



JURKISH JOURNAL OF UROLOGY



Richard Shepler et al. Robotic-assisted laparoscopic partial cystectomy for symptomatic urachal hamartoma. Page: 45



Volume 42 Issue 1 March 2016

www.turkishiournalofurology.com







Owner

Ateş KADIOĞLU

Department of Urology, School of Medicine, İstanbul University, İstanbul, Turkey

Editor in Chief

Murat BOZLU

Department of Urology, School of Medicine, Mersin University, Mersin, Turkey

Associate Editors

Önder CANGÜVEN

Department of Urology, Hamad General Hospital, Weill Cornell Medical College in Qatar, Doha, Qatar

Fikret ERDEMİR

Department of Urology, School of Medicine, Gaziosmanpaşa University, Tokat, Turkey

A. Rahmi ONUR

Department of Urology, School of Medicine, Marmara University, Istanbul, Turkey

Y. Tarkan SOYGÜR

Department of Urology, School of Medicine, Ankara University, Ankara, Turkey

Altuğ TUNCEL

Clinic of Urology, Ankara Numune Training and Research Hospital, Ankara, Turkey

Biostatistical Editor

Yasemin YAVUZ GENÇ

Department of Urology, School of Medicine, Ankara University, Ankara, Turkey

English Language Advisor Urologist, and Medical Translator: Gürkan KAZANCI

Türk Üroloji Derneği adına sahibi ve Sorumlu Yazı İşleri Müdürü / Owner and Responsible Manager on behalf of the Turkish Association of Urology Turkey: Ateş Kadıoğlu • Yayın türü / Publication Type: Yerel süreli / Local periodical • Basım yeri / Printed at: ADA Ofset, 2. Matbaacılar Sit. E Blok No: (ZE2) 1. Kat Topkapı, İstanbul, Turkey (+90 212 567 12 42) • Basım tarihi / Printing Date: Şubat 2016 / February 2016 • Türk Üroloji Derneği tarafından yayınlanmaktadır / Published by Turkish Association of Urology of Turkey, Prof. Nurettin Oktem Sok. Lale Palas Apt. No: 18/2, 34382 Sisli, Istanbul (+90 212 232 46 89)



Publisher İbrahim KARA

Publication Director **Ali ŞAHİN**

Deputy Publication Director Gökhan ÇİMEN Dilsad GÜNEY

Publication Coordinators Ebru MUTLU Esra GÖRGÜLÜ Betül ÇİMEN Zeynep YAKIŞIRER GÖKÇE SENDUR Finance Coordinato

Project Coordinator Hakan ERTEN

Project Assisstants Büşra KALKAN

Graphics Department Ünal ÖZER Neslihan YAMAN Kübra COLAK

Contact

Address: Büyükdere Cad. No: 105/9 34394 Mecidiyeköy, Şişli-İstanbul, Turkey Phone: +90 212 217 17 00 Fax: +90 212 217 22 92 E-mail: info@avesyayincilik.com



International Editorial Board

Per-Ander ABRAHAMSSON

Department of Urology, School of Medicine, Malmö University, Malmö, Sweden

Ziya AKÇETİN

Gronau and Erlangen-Nürnberg University, Germany

Peter ALKEN

Department of Urology, Heidelberg Medical School, Ruprect Karls University, Mannhein, Germany

Barış ALTAY

Department of Urology, School of Medicine, Ege University, Izmir, Turkey

Haluk ANDER

Department of Urology, School of Medicine, İstanbul University, İstanbul, Turkey

Dean ASSIMOS

Department of Urology, School of Medicine, Alabama University, Alabama, USA

Ali ATAN

Department of Urology, School of Medicine, Gazi University, Ankara, Turkey

Gopal H. BADLANI

Long Island Jewish Medical Center, New York, USA

Derya BALBAY

Department of Urology, İstanbul Memorial Hospital, İstanbul, Turkey

Murad BAŞAR

Department of Urology, İstanbul Memorial Hospital, İstanbul, Turkey

Michael L. BLUTE

Department of Urology, Mayo Clinic, Minnesota, USA

Guy BOGAERT

Department of Urology, UZ Leuven University, Antwerp, Belgium

Selahittin ÇAYAN

Department of Urology, School of Medicine, Mersin University, Mersin, Turkey

Serdar DEĞER

Paracelsus Krankenhaus Ostfildern, Germany

Collin P. DINNEY

Department of Urology, University of Texas MD Anderson Cancer Center, Houston, Texas, USA

Michael E. DISANTO

Department of Urology, Albert Einstein College of Medicine of Yeshiva University, Bronx, NY, USA

Bob DJAVAN

Department of Urology, NYU Langone Medical Center, New York, USA

Shin EGAWA

Department of Urology, Jikei University School of Medicine, Tokyo, Japan

Tibet ERDOĞRU

Department of Urology, Memorial Ataşehir Hospital, İstanbul, Turkey

Bülent EROL

İstanbul Medeniyet University Göztepe Training and Research Hospital, İstanbul, Turkey

Randy FAGIN

Texas Institute for Robotic Surgery, Texas, USA

John M. FITZPATRICK

Department of Urology, Mater Misericordiae University, Dublin, Ireland

Rüştü Cankon GERMİYANOĞLU

Department of Urology, School of Medicine, Ondokuz Mayıs University, Samsun, Turkey

Selcuk GÜVEN

Department of Urology, School of Medicine, Medipol Hospital, İstanbul, Turkey

H. Barton GROSSMAN

Department of Urology, University of Texas M. D. Anderson Cancer Center, Houston, TX, USA

Sender HERSCHORN

Department of Urology, University of Toronto, Toronto, Ontario, Canada

Didier JACQMIN

Department of Urology, Hospital Civil, Strasbourg, France



Klaus Peter JUNEMANN

Department of Urology and Paediatric Urology, Keil Campus of University Hospital Schleswig-Holstein, Kiel, Germany

Ates KADIOĞLU

Department of Urology, School of Medicine, İstanbul University, İstanbul, Turkey

Muammer KENDİRCİ

Department of Urology, İstanbul LİV Hospital, İstanbul, Turkey

Alim KOSAR

Department of Urology, Isparta Medical Park Hospital, Isparta, Turkey

Martin KOYLE

Division of Urology, Seattle Children's Hospital, Seattle, WA, USA

Michael MARBERGER

Department of Urology, Vienna Medical University, Vienna, Austria

Ahmet Yaser MÜSLÜMANOĞLU

Department of Urology, Ministry Health Bağcılar Education and Research Hospital, Bağcılar, Turkey

Oktav NAZLI

Department of Urology, Ege University School of Medicine, İzmir, Turkey

Victor NITTI

Department of Urology, School of Medicine, New York University, New York, USA

Yaşar ÖZGÖK

The Board of Trustees, Turkish Air Force, Ankara, Turkey

Anup PATEL

Nationwide Children's Hospital and The Ohio State University College of Medicine Columbus, OH, USA

Louis L. PISTERS

Department of Urology, MD Anderson Cancer Center, Houston, Texas, USA

Hein Van POPPEL

Department of Urology, University Hospitals Leuven, Leuven, Belgium

Glenn PREMINGER

Division of Urologic Surgery, Duke University Medical Center, Durham, NC, USA

Berkan REŞORLU

Department of Urology, Çanakkale Onsekiz Mart University School of Medicine, Ankara, Turkey

Kemal SARICA

Department of Urology, Lütfi Kırdar Kartal Teaching and Research Hospital, İstanbul, Turkey

İlker SEÇKİNER

Department of Urology, Gaziantep University School of Medicine, Gaziantep, Turkey

Sena F. SEZEN

Department of Pharmacology, School of Medicine, Karadeniz Technical University, Trabzon, Turkey

Ajay K. SINGLA

Department of Urology, School of Medicine, Toledo University, Ohio, USA

Andrea TASCA

Department of Urology, San Bortolo Hospital, Vicenza, Italy

Ali İhsan TASCI

Department of Urology, Bakırköy Dr. Sadi Konuk Education Hospital, İstanbul, Turkey

Hans-Göran TISELIUS

Department of Surgery, University Hospital, Linköping, Sweden

Murat TUNÇ

Department of Urology, School of Medicine, İstanbul University, İstanbul, Turkey

Burak TURNA

Department of Urology, School of Medicine, Ege University, İzmir, Turkey

Kadir TÜRKÖLMEZ

Department of Urology, School of Medicine, Ankara University, Ankara, Turkey

Mustafa USTA

Department of Urology, School of Medicine, Akdeniz University, Antalya, Turkey

Ali ÜNSAL

Department of Urology, School of Medicine, Gazi University, Ankara, Turkey

Ayhan VERİT

Clinic of Urology, Fatih Sultan Mehmet Training and Research Hospital, İstanbul, Turkey

Wolfgang WEIDNER


Department of Urology, Justus Liebig University, Giessen, Germany

M. Önder YAMAN

Department of Urology, School of Medicine, Ankara University, Ankara, Turkey

Selçuk YÜCEL

Department of Urology, School of Medicine, Akdeniz University, Antalya, Turkey



AIMS AND SCOPE

Turkish Journal of Urology is the scientific, open access and official publication of the Turkish Association of Urology which is being published 4 issues per year; in March, June, September and December.

The aim of the Turkish Journal of Urology is to publish scientifically high-quality research articles. In addition, reviews, editorials, letters to the editor and case reports are also being accepted.

The Turkish Journal of Urology is an international journal, based on the independent and unbiased peer-review principles. The journal's publication language is English. Articles are being reviewed according to the 'double-blind' review system, in which, both the advisors and the authors are blinded. Accepted manuscripts are edited by American Journal Experts.

The target group of the Turkish Journal of Urology is the urology specialists, medical specialty fellows and other specialists and practitioners who are interested in the science of urology.

"Editorial Board Guidelines" including Turkish Journal of Urology's working system and principles is available on journal's website.

Turkish Journal of Urology is indexed in PubMed Central, Web of Science-Emerging Sources Citation Index, TUBITAK ULAKBIM TR Index, Scopus, DOAJ, HINARI, EBSCO, CINAHL, GALE and ProQuest.

Subscription

The annual printed material subscription cost of the Turkish Journal of Urology is 50 Euros, and is being distributed free to the members of the Turkish Association of Urology. The full texts of all the articles are being issued free online at www.turkishjournalofurology.com. Those who want to subscribe to the journal should apply to the Turkish Society of Urology.

Address: Prof. Nurettin Oktem Sok. Lale Palas Apt. No: 18/2, 34382 Sisli, Istanbul

Phone: +90 212 232 46 89 Fax: +90 212 233 98 04 E-mail: uroturk@uroturk.org.tr

Permissions and Advertisements

Applications for permissions and advertisements should be made to the Editorial Office.

Informations for the Authors

Instructions for authors are available on the pages of the journal and in the following link: www.turkishjournalofurology.com

Responsibility of the Authors

All opinions and reports within the articles that are published in the Turkish Journal of Urology are the personal opinions of author(s), not the opinions of editors, editorial board or the publisher. The Turkish Association of Urology, editor, editorial board and the publisher do not accept any responsibility for the articles. Acid-free paper is being used in the Turkish Journal of Urology.



INFORMATION TO AUTHORS

Turkish Journal of Urology is a peer-reviewed journal published by the Turkish Society of Urology. The Journal publishes original articles, case reports, reviews, editorial comments, letters to the editor, guidelines, visual urology (as DVD) and abstracts of materials presented at national urology meetings, pertaining to the field of urologic diseases. Turkish Journal of Urology is published four times a year and its publication language is English.

Manuscripts should be prepared in accordance with ICMJE-Recommendations for the Conduct, Reporting, Editing and Publication of Scholarly Work in Medical Journals (updated in December 2015 - http://www.icmje.org/icmje-recommendations.pdf). A manuscript will be considered only with the understanding that it is an original contribution that has not been published elsewhere. Before the peer-review process, all submissions are first reviewed by the editor. At the final stage of publication, a comprehensive copy-editing is undertaken for accuracy and clarity, after which galley proofs are sent to the authors for approval.

Authors are responsible for the content of the submitted material. All authors should sign a written consent indicating that they have seen and approved the final version of the manuscript. At the time galley proofs are sent, the authors are required to fill in a form covering authorship contributions, whether any conflict of interest issue exists, and transfer of copyright to the Journal.

Manuscripts reporting the results of experimental studies on human subjects must include a statement that the study protocol was approved by the ethics committee of the institution and informed consent of the subjects was obtained after the nature of the procedure(s) had been fully explained. The authors are strongly requested to send the approval of the ethics committee together with the manuscript. In addition, manuscripts on animal studies should describe procedures indicating the steps taken to eliminate pain and suffering. Authors are advised to comply with internati-

onally accepted guidelines including the Helsinki Declaration, and guidelines for Good Clinical Practice and Good Laboratory Practice and state such compliance in their manuscripts.

Manuscripts should not exceed word limits set by the Journal (including abstract, material and methods, results, and discussion; excluding references, tables/ figures, and legends), that is, 3000 words for original articles, 1500 words for case reports reports, and 5000 words for reviews. The maximum number of tables and figures (total) should be 6 regardless of type of manuscript. Abstracts should not exceed 250 words. Author(s), the title of the paper and subtitles should be in Times New Roman, bold, 12 pt. Body text should be in Times New Roman, 12 pt. Authorship should be based only on substantial contributions that meet the authorship criteria.

Manuscript submission

All manuscripts should be submitted via the on-line system of the Journal at http://www.journalagent.com/uroloji/. Instructions for submissions can be found at http://www.journalagent.com/uroloji/.

Manuscript preparation

Manuscripts should be typeset on a standard A4 page layout, with 2.5 cm (1 inch) margins on each side of the page, with double-line spacing and each page numbered consecutively.

Parts of the manuscript should be arranged in the following order: (i) The title is in English (and alsoTurkish for Turkish authors), (full names of the authors, institution address (Authors' affiliations must be the institutions where the research presented in the article took place), telephone and fax numbers, and e-mail address will be submitted at steps 3, 4 and 5 of Journal Agent webpage, should NOT be written in main text); (ii) English (and also Turkish for Turkish authors) abstracts; (iii) Introduction; (iv) Material and methods; (v) Results; (vi) Discussion; (vii) References. Any footnote concerning previous presentations or funding of the manuscript should be placed on the title page.



Although *Turkish Journal of Urology* does not specifically limit the number of authors in original articles (except for review and case report articles that number of authors should be limited to 2 and 4, respectively), articles submitted with an unusual number (more than 6) of authors invite scrutiny by editors and reviewers for clear justification for the presence of each person on the authorship list. If the number authors is more than six, correspondent author should upload an 'Authorship Contribution Letter' for the contribution of each author.

The body of the text can be appropriately subtitled. Case reports should be presented under the titles Introduction, Case report, and Discussion. To facilitate reading, reviews can be appropriately subtitled.

Abstracts: Abstracts should have the following structure: Objectives, Material and methods, Results, and Conclusion. Abstracts for case reports and reviews should be unstructured.

Keywords: Three to five keywords (in alphabetical order) can be submitted. Index Medicus Medical Subjects Headings (MeSH) can be used for this purpose (web page: http://www.ncbi.nlm.nih.gov/pubmed/).

Material and methods: This section should give information with adequate details on the institution the study was conducted, dates for the study period, patients' characteristics, methods, and how patients were selected. A clear description of the statistical methods should also be given.

Results: This section should give findings in detail, supported by illustrations and tables. The authors should avoid repeating data in the text that are already presented in tables and illustrations.

Discussion: It should mainly rely on the conclusions derived from the results of the study, with appropriate citations from the most recent research. At the end of the Discussion, any contribution that is not related to authorship can be mentioned under the title Acknowledgements.

Use of abbreviations should be limited to the most standard ones.

Figures and tables: Illustrations and tables accompanying the text should be uploaded on-line. The format of illustration files can be JPEG or TIFF. Tables and figure legends should be double-spaced on separate pages. Both tables and illustrations should be numbered with arabic numerals in the order in which they appear in the text. Microscopic photographs should include information on staining and magnification. Full terms for abbreviations should be listed under tables and figures.

References: References should be numbered as superscript number in the order in which they are mentioned in the text (e.g. "... technique described by Burnett et al.^[1] "). Unpublished data or personal communications should not be used. Direct use of references is strongly recommended and the author may be asked to provide full-text of cited references. Journal titles should be abbreviated according to the Index Medicus; otherwise, the full tittle of the journal should be given. All authors if six or fewer should be listed; otherwise, the first six and "et al." should be written. The style and punctuation should follow the formats outlined below:

Journal: Sezen SF, Lagoda G, Burnett AL. Role of immunophilins in recovery of erectile function after cavernous nevre injury. J Sex Med 2009;6:340-6.

Book: Kratz AR. Physiology of the kidney. 3rd ed. Philadelphia:Lippincott Williams & Wilkins; 2000.

Chapter in a book: Anderson JL, Muhlestein JB. The role of infection. In: Theodor P, editor. Extracorporeal ureteric stenting during laparoscopic pyeloplasty. Philadelphia: W. B. Saunders; 2003. p. 88-107.

When necessary, manuscripts submitted will be edited and corrected by the Editorial Board without altering the original content. Reprints are not provided after the publication.



CONTENTS

ORIGINAL ARTICLES

Urooncology

Robotic-assisted partial nephrectomy without using ureteral stent: a single center experience Burak Özkan, Enis Rauf Coşkuner, Veli Yalçın	1
General Urology	
The reliability of national videos related to the kidney stones on YouTube Mustafa Serinken, Cenker Eken, Fikret Erdemir, Hayri Eliçabuk, Aykut Başer	7
Rarely seen complications of circumcision, and their management Bilsev İnce, Mehmet Dadacı, Zeynep Altuntaş, Fatma Bilgen	12
Publication rates of full-text journal articles converted from abstracts presented during the 22 nd Turkish National Urology Congress Ramazan Kocaaslan, Yunus Kayalı, Adem Tok, Abdulkadir Tepeler	16
Laser-induced breakdown spectroscopy is a reliable method for urinary stone analysis Nazım Mutlu, Seyfettin Çiftçi, Turgay Gülecen, Belgin Genç Öztoprak, Arif Demir	21
Pediatric Urology	
Penile degloving and dorsal dartos flap rotation approach for the management of isolated penile torsion Aykut Aykaç, Özer Baran, Onur Yapıcı, Bülent Alper Aygün, Cemil Aydın, Murat Çakan	27
Urinary Infection	
Antimicrobial susceptibilities of <i>Escherichia coli</i> isolates as agents of community-acquired urinary tract infection (2008-2014)	32
Nisel Yılmaz, Neval Ağuş, Arzu Bayram, Pınar Şamlıoğlu, M. Cem Şirin, Yeşer Karaca Derici, Sevgi Yılmaz Hancı	



CONTENTS

CASE REPORTS


Endo	ouro	log	У
------	------	-----	---

Spontaneous rupture of renal pelvis as a rare complication of ureteral lithiasis Orestis Porfyris, Elena Apostolidi, Andromachi Mpampali, Paraskevas Kalomoiris	37
Bilateral microperc in a severe kyphoscoliosis	41
Mansur Dağgülli, Necmettin Penbegül, Onur Dede, Mehmet Mazhar Utanğaç Laparoscopy	
Robotic-assisted laparoscopic partial cystectomy for symptomatic urachal hamartoma Richard Shepler, Jack M. Zuckerman, Dean Troyer, John B. Malcolm	44
Pediatric Urology	
Unusual complication of a urinary stone in a child: spontaneous rupture of the renal pelvis with the migration of calculus into the retroperitoneum Hakan Taşkınlar, Doğakan Yiğit, Dinçer Avlan, Ali Naycı	48

LETTER TO THE EDITOR

Urooncology

The transrectal single-port laparoscopic radical prostatectomy in a cadaver model	51
Murat Bağqıoğlu, Emre Huri	



EDITORIAL

Dear Colleagues,

We are very glad for being with you in this first issue of *Turkish Journal of Urology* of the year 2016. Beginning from the year 2016, a new process has begun. As you all know, articles published in the journal from March 2013 on, are accessible on PubMed, and full texts of these articles are available on PubMed Central. Beginning from this year our journal is included in Emerging Sources Citation Index (ESCI) which is a new version of Web of Science (WoS). Thus, our articles published from 2015 on, appear on WoS. I thank all of those who contributed to our journal during this process.

Inclusion of our journal in ESCI scope is an important step. Thanks to these achievements scientific studies published in Turkish Journal of Urology will have a greater chance of searchability, detectability, and citability. At the same time information about its real-time citation performance among WoS databases will be acquired which will facilitate acceptance of our journal in the scope of Science Citation Index Expanded (SCIE)

As is understood from the review of the home page, from this year on as a result of H-index analysis which is an important index for scientists, a change in the Editorial Board has been realized, and Prof. Dr. Fikret Erdemir has joined our staff of associate editors

The keystone of journals is scientific articles of high quality. Being conscious of this fact, we kindly request continuation of your scientific support which has been maintained up to now.

Respectfully Yours

On behalf of the Editorial Board of Turkish Journal of Urology Editor in Chief Prof. Dr. Murat Bozlu, MD