

JURNAL OF UROLOGY



Noora Al Shahwani, et al. Hamartoma of the urinary bladder in a 15-year-old boy. Page: 103





and Web of Science





JOURNAL OF UROLOGY

Owner

Ateş KADIOĞLU

Department of Urology, School of Medicine, İstanbul University, İstanbul, Turkey

Editor in Chief

Murat BOZLU

Department of Urology, School of Medicine, Mersin University, Mersin, Turkey

Associate Editors

Önder CANGÜVEN

Department of Urology, Hamad General Hospital, Weill Cornell Medical College in Qatar, Doha, Qatar

Fikret ERDEMİR

Department of Urology, School of Medicine, Gaziosmanpaşa University, Tokat, Turkey

A. Rahmi ONUR

Department of Urology, School of Medicine, Marmara University, Istanbul, Turkey

Y. Tarkan SOYGÜR

Department of Urology, School of Medicine, Ankara University, Ankara, Turkey

Altuğ TUNCEL

Clinic of Urology, Ankara Numune Training and Research Hospital, Ankara, Turkey

Biostatistical Editor

Halim İŞSEVER

Department of Public Health, İstanbul University İstanbul School of Medicine, İstanbul, Turkey

English Language Advisor Urologist, and Medical Translator: Gürkan KAZANCI

Türk Üroloji Derneği adına sahibi ve Sorumlu Yazı İşleri Müdürü / Owner and Responsible Manager on behalf of the Turkish Association of Urology Turkey: Ateş Kadıoğlu • Yayın türü / Publication Type: Yerel süreli / Local periodical • Basım yeri / Printed at: Matsis Matbaa Hizmetleri San. ve Tic. Ltd. Şti. Tevfikbey Mah. Dr. Ali Demir Cad. No: 51 Sefaköy, İstanbul, Turkey (+90 212 624 21 11) • Basım tarihi / Printing Date: Mayıs 2016 / May 2016 • Türk Üroloji Derneği tarafından yayınlanmaktadır / Published by Turkish Association of Urology of Turkey, Prof. Nurettin Oktem Sok. Lale Palas Apt. No: 18/2, 34382 Sisli, İstanbul (+90 212 232 46 89)



Publication Direct

Publication Director Ali ŞAHİN Deputy Publication Directors Gökhan ÇİMEN Dilşad GÜNEY

Publication Coordinators Ebru MUTLU Esra GÖRGÜLÜ Betül ÇİMEN Zeynep YAKIŞIRER Gökçe ŞENDUR

inance Coordinato **'eysel KARA**

Project Coordinator Hakan ERTEN Project Assisstants Büşra KALKAN Duygunur CAN Graphics Department Ünal ÖZER Neslihan YAMAN Kübra ÇOLAK

Contac

Address: Büyükdere Cad. No: 105/9 34394 Mecidiyeköy, Şişli-İstanbul, Turkey Phone: +90 212 217 17 00 Fax: +90 212 217 22 92 E-mail: info@avesyayincilik.com



JOURNAL OF UROLOGY

International Editorial Board

Per-Ander ABRAHAMSSON Department of Urology, School of Medicine, Malmö University, Malmö, Sweden

Ziya AKÇETİN Gronau and Erlangen-Nürnberg University, Germany

Peter ALKEN Department of Urology, Heidelberg Medical School, Ruprect Karls University, Mannhein, Germany

Barış ALTAY Department of Urology, School of Medicine, Ege University, İzmir, Turkey

Haluk ANDER Department of Urology, School of Medicine, İstanbul University, İstanbul, Turkey

Dean ASSIMOS Department of Urology, School of Medicine, Alabama University, Alabama, USA

Ali ATAN Department of Urology, School of Medicine, Gazi University, Ankara, Turkey

Gopal H. BADLANI Long Island Jewish Medical Center, New York, USA

Derya BALBAY Department of Urology, İstanbul Memorial Hospital, İstanbul, Turkey

Murad BAŞAR Department of Urology, İstanbul Memorial Hospital, İstanbul, Turkey

Michael L. BLUTE Department of Urology, Mayo Clinic, Minnesota, USA

Guy BOGAERT Department of Urology, UZ Leuven University, Antwerp, Belgium

Selahittin ÇAYAN Department of Urology, School of Medicine, Mersin University, Mersin, Turkey

Serdar DEĞER Paracelsus Krankenhaus Ostfildern, Germany **Collin P. DINNEY** Department of Urology, University of Texas MD Anderson Cancer Center, Houston, Texas, USA

Michael E. DISANTO Department of Urology, Albert Einstein College of Medicine of Yeshiva University, Bronx, NY, USA

Bob DJAVAN Department of Urology, NYU Langone Medical Center, New York, USA

Shin EGAWA Department of Urology, Jikei University School of Medicine, Tokyo, Japan

Tibet ERDOĞRU Department of Urology, Memorial Ataşehir Hospital, İstanbul, Turkey

Bülent EROL İstanbul Medeniyet University Göztepe Training and Research Hospital, İstanbul, Turkey

Randy FAGIN Texas Institute for Robotic Surgery, Texas, USA

John M. FITZPATRICK Department of Urology, Mater Misericordiae University, Dublin, Ireland

Rüştü Cankon GERMİYANOĞLU Department of Urology, School of Medicine, Ondokuz Mayıs University, Samsun, Turkey

Selçuk GÜVEN Department of Urology, School of Medicine, Medipol Hospital, İstanbul, Turkey

H. Barton GROSSMAN Department of Urology, University of Texas M. D. Anderson Cancer Center, Houston, TX, USA

Sender HERSCHORN Department of Urology, University of Toronto, Toronto, Ontario, Canada

Didier JACOMIN Department of Urology, Hospital Civil, Strasbourg, France





Klaus Peter JUNEMANN

Department of Urology and Paediatric Urology, Keil Campus of University Hospital Schleswig-Holstein, Kiel, Germany

Ateş KADIOĞLU Department of Urology, School of Medicine, İstanbul University, İstanbul, Turkey

Muammer KENDIRCI Department of Urology, İstanbul LİV Hospital, İstanbul, Turkey

Alim KOŞAR Department of Urology, Isparta Medical Park Hospital, Isparta, Turkey

Martin KOYLE Division of Urology, Seattle Children's Hospital, Seattle, WA, USA

Michael MARBERGER Department of Urology, Vienna Medical University, Vienna, Austria

Ahmet Yaser MÜSLÜMANOĞLU Department of Urology, Ministry Health Bağcılar Education and Research Hospital, Bağcılar, Turkey

Oktay NAZLI Department of Urology, Ege University School of Medicine, İzmir, Turkey

Victor NITTI Department of Urology, School of Medicine, New York University, New York, USA

Yaşar ÖZGÖK The Board of Trustees, Turkish Air Force, Ankara, Turkey

Anup PATEL Nationwide Children's Hospital and The Ohio State University College of Medicine Columbus, OH, USA

Louis L. PISTERS Department of Urology, MD Anderson Cancer Center, Houston, Texas, USA

Hein Van POPPEL Department of Urology, University Hospitals Leuven, Leuven, Belgium

Glenn PREMINGER Division of Urologic Surgery, Duke University Medical Center, Durham, NC, USA

Berkan REŞORLU Department of Urology, Çanakkale Onsekiz Mart University School of Medicine, Ankara, Turkey

Kemal SARICA Department of Urology, Lütfi Kırdar Kartal Teaching and Research Hospital, İstanbul, Turkey

İlker SEÇKİNER

Department of Urology, Gaziantep University School of Medicine, Gaziantep, Turkey

Sena F. SEZEN Department of Pharmacology, School of Medicine, Karadeniz Technical University, Trabzon, Turkey

Ajay K. SINGLA Department of Urology, School of Medicine, Toledo University, Ohio, USA

Andrea TASCA Department of Urology, San Bortolo Hospital, Vicenza, Italy

Ali Ihsan TAŞÇI Department of Urology, Bakırköy Dr. Sadi Konuk Education Hospital, İstanbul, Turkey

Hans-Göran TISELIUS Department of Surgery, University Hospital, Linköping, Sweden

Murat TUNÇ Department of Urology, School of Medicine, İstanbul University, İstanbul, Turkey

Burak TURNA Department of Urology, School of Medicine, Ege University, İzmir, Turkey

Kadir TÜRKÖLMEZ Department of Urology, School of Medicine, Ankara University, Ankara, Turkey

Mustafa USTA Department of Urology, School of Medicine, Akdeniz University, Antalya, Turkey

Ali ÜNSAL

Department of Urology, School of Medicine, Gazi University, Ankara, Turkey


Ayhan VERİT

Clinic of Urology, Fatih Sultan Mehmet Training and Research Hospital, İstanbul, Turkey

Wolfgang WEIDNER Department of Urology, Justus Liebig University, Giessen, Germany

M. Önder YAMAN Department of Urology, School of Medicine, Ankara University, Ankara, Turkey

Selçuk YÜCEL Department of Urology, School of Medicine, Akdeniz University, Antalya, Turkey



Turkish Journal of Urology is the scientific, open access and official publication of the Turkish Association of Urology which is being published 4 issues per year; in March, June, September and December.

The aim of the Turkish Journal of Urology is to publish scientifically high-quality research articles. In addition, reviews, editorials, letters to the editor and case reports are also being accepted.

The Turkish Journal of Urology is an international journal, based on the independent and unbiased peer-review principles. The journal's publication language is English. Articles are being reviewed according to the 'double-blind' review system, in which, both the advisors and the authors are blinded. Accepted manuscripts are edited by American Journal Experts.

The target group of the Turkish Journal of Urology is the urology specialists, medical specialty fellows and other specialists and practitioners who are interested in the science of urology.

"Editorial Board Guidelines" including Turkish Journal of Urology's working system and principles is available on journal's website.

Turkish Journal of Urology is indexed in PubMed Central, Web of Science-Emerging Sources Citation Index, TUBITAK ULAKBIM TR Index, Scopus, DOAJ, HINARI, EBSCO, CINAHL, GALE and ProQuest.

Subscription

The annual printed material subscription cost of the Turkish Journal of Urology is 50 Euros, and is being distributed free to the members of the Turkish Association of Urology. The full texts of all the articles are being issued free online at www.turkishjournalofurology.com. Those who want to subscribe to the journal should apply to the Turkish Society of Urology.

Address: Prof. Nurettin Oktem Sok. Lale Palas Apt. No: 18/2, 34382 Sisli, Istanbul Phone: +90 212 232 46 89 Fax: +90 212 233 98 04 E-mail: uroturk@uroturk.org.tr

Permissions and Advertisements

Applications for permissions and advertisements should be made to the Editorial Office.

Informations for the Authors

Instructions for authors are available on the pages of the journal and in the following link: www.turkishjournalofurology.com

Responsibility of the Authors

All opinions and reports within the articles that are published in the Turkish Journal of Urology are the personal opinions of author(s), not the opinions of editors, editorial board or the publisher. The Turkish Association of Urology, editor, editorial board and the publisher do not accept any responsibility for the articles. Acid-free paper is being used in the Turkish Journal of Urology.



Turkish Journal of Urology is a peer-reviewed journal published by the Turkish Society of Urology. The Journal publishes original articles, case reports, reviews, editorial comments, letters to the editor, guidelines, visual urology (as DVD) and abstracts of materials presented at national urology meetings, pertaining to the field of urologic diseases. Turkish Journal of Urology is published four times a year and its publication language is English.

Manuscripts should be prepared in accordance with *ICMJE-Recommendations for the Conduct, Reporting, Editing and Publication of Scholarly Work in Medical Journals (updated in December 2015 - http://www.icmje. org/icmje-recommendations.pdf).* A manuscript will be considered only with the understanding that it is an original contribution that has not been published elsewhere. Before the peer-review process, all submissions are first reviewed by the editor. At the final stage of publication, a comprehensive copy-editing is undertaken for accuracy and clarity, after which galley proofs are sent to the authors for approval.

Authors are responsible for the content of the submitted material. All authors should sign a written consent indicating that they have seen and approved the final version of the manuscript. At the time galley proofs are sent, the authors are required to fill in a form covering authorship contributions, whether any conflict of interest issue exists, and transfer of copyright to the Journal.

Manuscripts reporting the results of experimental studies on human subjects must include a statement that the study protocol was approved by the ethics committee of the institution and informed consent of the subjects was obtained after the nature of the procedure(s) had been fully explained. The authors are strongly requested to send the approval of the ethics committee together with the manuscript. In addition, manuscripts on animal studies should describe procedures indicating the steps taken to eliminate pain and suffering. Authors are advised to comply with internationally accepted guidelines including the Helsinki Declaration, and guidelines for Good Clinical Practice and Good Laboratory Practice and state such compliance in their manuscripts.

Manuscripts should not exceed word limits set by the Journal (including abstract, material and methods, results, and discussion; excluding references, tables/ figures, and legends), that is, 3000 words for original articles, 1500 words for case reports reports, and 5000 words for reviews. The maximum number of tables and figures (total) should be 6 regardless of type of manuscript. Abstracts should not exceed 250 words. Author(s), the title of the paper and subtitles should be in Times New Roman, bold, 12 pt. Body text should be based only on substantial contributions that meet the authorship criteria.


Manuscript submission

All manuscripts should be submitted via the on-line system of the Journal at http://www.journalagent. com/uroloji/. Instructions for submissions can be found at http://www.journalagent.com/uroloji/.

Manuscript preparation

Manuscripts should be typeset on a standard A4 page layout, with 2.5 cm (1 inch) margins on each side of the page, with double-line spacing and each page numbered consecutively.

Parts of the manuscript should be arranged in the following order: (i) The title is in English (and alsoTurkish for Turkish authors), (full names of the authors, institution address (Authors' affiliations must be the institutions where the research presented in the article took place), telephone and fax numbers, and e-mail address will be submitted at steps 3, 4 and 5 of Journal Agent webpage, should NOT be written in main text); (ii) English (and also Turkish for Turkish authors) abstracts; (iii) Introduction; (iv) Material and methods; (v) Results; (vi) Discussion; (vii) References. Any footnote concerning previous presentations or funding of the manuscript should be placed on the title page.



Although *Turkish Journal of Urology* does not specifically limit the number of authors in original articles (except for review and case report articles that number of authors should be limited to 2 and 4, respectively), articles submitted with an unusual number (more than 6) of authors invite scrutiny by editors and reviewers for clear justification for the presence of each person on the authorship list. If the number authors is more than six, correspondent author should upload an 'Authorship Contribution Letter' for the contribution of each author.

The body of the text can be appropriately subtitled. Case reports should be presented under the titles Introduction, Case report, and Discussion. To facilitate reading, reviews can be appropriately subtitled.

Abstracts: Abstracts should have the following structure: Objectives, Material and methods, Results, and Conclusion. Abstracts for case reports and reviews should be unstructured.

Keywords: Three to five keywords (in alphabetical order) can be submitted. Index Medicus Medical Subjects Headings (MeSH) can be used for this purpose (web page: http://www.ncbi.nlm.nih.gov/pubmed/).

Material and methods: This section should give information with adequate details on the institution the study was conducted, dates for the study period, patients' characteristics, methods, and how patients were selected. A clear description of the statistical methods should also be given.

Results: This section should give findings in detail, supported by illustrations and tables. The authors should avoid repeating data in the text that are already presented in tables and illustrations.

Discussion: It should mainly rely on the conclusions derived from the results of the study, with appropriate citations from the most recent research. At the end of the Discussion, any contribution that is not related to authorship can be mentioned under the title Acknowledgements.

Use of abbreviations should be limited to the most standard ones.

Figures and tables: Illustrations and tables accompanying the text should be uploaded on-line. The format of illustration files can be JPEG or TIFF. Tables and figure legends should be double-spaced on separate pages. Both tables and illustrations should be numbered with arabic numerals in the order in which they appear in the text. Microscopic photographs should include information on staining and magnification. Full terms for abbreviations should be listed under tables and figures.


References: References should be numbered as superscript number in the order in which they are mentioned in the text (e.g. "... technique described by Burnett et al.^[1] "). Unpublished data or personal communications should not be used. Direct use of references is strongly recommended and the author may be asked to provide full-text of cited references. Journal titles should be abbreviated according to the Index Medicus; otherwise, the full tittle of the journal should be given. All authors if six or fewer should be listed; otherwise, the first six and "et al." should be written. The style and punctuation should follow the formats outlined below:

Journal: Sezen SF, Lagoda G, Burnett AL. Role of immunophilins in recovery of erectile function after cavernous nevre injury. J Sex Med 2009;6:340-6.

Book: Kratz AR. Physiology of the kidney. 3rd ed. Philadelphia:Lippincott Williams & Wilkins; 2000.


Chapter in a book: Anderson JL, Muhlestein JB. The role of infection. In: Theodor P, editor. Extracorporeal ureteric stenting during laparoscopic pyeloplasty. Philadelphia: W. B. Saunders; 2003. p. 88-107.

When necessary, manuscripts submitted will be edited and corrected by the Editorial Board without altering the original content. Reprints are not provided after the publication.



INVITED REVIEW


General Urology Approach to bulbar urethral strictures: Which technique and when? Pankaj Joshi, Cevdet Kaya, Sanjay Kulkarni	53
ORIGINAL ARTICLES	
Urooncology TMPRSS2-ERG gene fusion in Turkish patients with localized prostate cancer: results of radical prostatectomy specimens <i>Ömer Yılmaz, Ufuk Berber, Sezgin Okçelik, Hasan Soydan, Ferhat Ateş, Kenan Karademir</i>	60
Endourology The effect of ureteroscope size in the treatment of ureteral stone: 15-year experience of an endoscopist Muhammet Fatih Kılınç, Ömer Gökhan Doluoğlu, Tolga Karakan, Ayhan Dalkılıç, Nurettin Cem Sönmez, Cem Nedim Yücetürk, Berkan Reşorlu	64
Evaluation of the complications in transperitoneal laparoscopic renal and adrenal surgery with Clavien-Dindo classification Melih Balcı, Altuğ Tuncel, Özer Güzel, Yılmaz Aslan, Tanju Keten, Ersin Köseoğlu, Anıl Erkan, Ali Atan	70
Andrology Clinical and histopathological results of the adult patients with unilateral cryptorchidism Ferhat Ateş, Hasan Soydan, Sezgin Okçelik, Abdullah Çırakoğlu, İsmail Yılmaz, Ercan Malkoç, Kenan Karademir	74
General Urology Early removal of urinary catheter after excision and primary anastomosis in anterior urethral stricture Ankur Bansal, Satyanarayan Sankhwar, Ashok Gupta, Kawaljit Singh, Madhusudan Patodia, Ruchir Aeron	80
Comparison of sonoelastography with sonourethrography and retrograde urethrography in the evaluation of male anterior urethral strictures Shyam Manoharlal Talreja, Vinay Tomar, Sher Singh Yadav, Usha Jaipal, Shivam Priyadarshi, Neeraj Agarwal, Nachiket Vyas	84



2% Lidocaine gel or plain lubricating gel: Which one should be used in male flexible cystoscopy? Ali Akkoç, Mahir Kartalmış, Cemil Aydın, Ramazan Topaktaş, Selçuk Altın, Aykut Aykaç	92
Female Urology Assessment of bladder wall thickness in women with overactive bladder <i>Oktay Üçer, Bilal Gümüş, Ali Can Albaz, Gökhan Pekindil</i>	97
CASE REPORTS	
Pediatric Urology Hamartoma of the urinary bladder in a 15-year-old boy Noora Al Shahwani, Abdulla Rashid Alnaimi, Adham Ammar, Esra M. Al-ahdal	101
Urooncology Gastric metastasis of renal cell carcinoma 20 years after radical nephrectomy Ebru Akay, Mehtap Kala, Hatice Karaman	104
General Urology A rare cause of ureteral injuries; simultaneous common iliac artery and ureter injury during posterior lumbar disc surgery Aykut Başer, Okan Alkış, Cihan Toktaş, Ali Ersin Zümrütbaş	108
Female Urology Surgical reconstruction in female genital mutilation İsmail Burak Gültekin, Orhan Altınboğa, Rıza Dur, Osman Fadıl Kara, Tuncay Küçüközkan	111
LETTERS TO THE EDITOR	
Endourology RE: Percutaneous nephrolithotomy for isolated calyceal stones: How important is the stone location? <i>Mohd Nazli Kamarulzaman</i>	115
General Urology	

Training problems of residents in urology Ali Atan

117



Dear Colleagues,

With June 2016 issue of *Turkish Journal of Urology*, we are saying hello to you, and Summer. This issue of our journal contains one review article, 8 original articles, 4 case reports, and 2 Letters to the Editor. As can be understood from its contents, after our journal's acceptance into *PubMed Central and Web of Science-Emerging Sources Citation Index*, the number of outstanding contributions of nationally, and internationally esteemed authors to our journal have increased predominantly.

This issue also contains the review article entitled, "Approach to Bulbar Urethral Strictures: Which Technique and When?" by Sanjay Kulkarni, MD. who developed 'Kulkarni technique' and is globally reknown for his achievements in the management of uretral strictures. We express our gratitudes to him again for his acceptance of our invitation to write a review article on the management of urethral strictures, and scientific support he bestowed. We think that you will read original articles, and case reports in the sections of urooncology, endourology, andrology, female urology, and general urology with great interest. We conceive that especially the problems indicated in the letter "Training Problems of Residents in Urology" written by Ali Atan, MD do not only concern instructors in our country, but also all healthcare institutes offering urology training.

The 25th National Congress of Urology organized by Turkish Association of Urology will be held between 6-9 October 2016. We are looking forward to publish your precious studies in our journal prepared for the submission at this congress.

One of the fundamental components of scientific studies is 'Methodology', and its most important tool is 'Statistics'. In accordance with our publication policy, with the aim to increase scientific quality of our journal, as a 'Biostatistical Editor' Halim İşsever, MD has joined our editorial staff.

The sine qua non of the universal communication is 'Language'. As an English Language Advisor Urologist, and Medical Translator Gürkan Kazancı, MD, PhD is undertaking this important task. I again express my thanks to him, and all those who strive for perfection.

With Respect,

On behalf of the Editorial Board of Turkish Journal of Urology Editor in Chief Prof. Dr. Murat Bozlu, MD