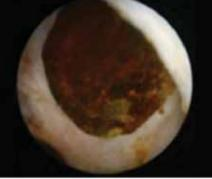


JURNAL OF UROLOGY







Ahmet Öztürk, et al. New surgical technique applied with urological instruments in bilobar multiple hepatolithiasis: Ultra-mini percutaneous hepatolithotomy. Page: 371





and Web of Science





JOURNAL OF UROLOGY

Owner

Ateş KADIOĞLU

Department of Urology, School of Medicine, İstanbul University, İstanbul, Turkey

Editor in Chief

Murat BOZLU

Department of Urology, School of Medicine, Mersin University, Mersin, Turkey

Associate Editors

Önder CANGÜVEN

Department of Urology, Hamad General Hospital, Weill Cornell Medical College in Qatar, Doha, Qatar

Fikret ERDEMİR

Department of Urology, School of Medicine, Gaziosmanpaşa University, Tokat, Turkey

A. Rahmi ONUR

Department of Urology, School of Medicine, Marmara University, Istanbul, Turkey

Y. Tarkan SOYGÜR

Department of Urology, School of Medicine, Ankara University, Ankara, Turkey

Altuğ TUNCEL

Clinic of Urology, Ankara Numune Training and Research Hospital, Ankara, Turkey

Biostatistical Editor

Halim İŞSEVER

Department of Public Health, İstanbul University İstanbul School of Medicine, İstanbul, Turkey

English Language Advisor Urologist, and Medical Translator: Gürkan KAZANCI

Türk Üroloji Derneği adına sahibi ve Sorumlu Yazı İşleri Müdürü / Owner and Responsible Manager on behalf of the Turkish Association of Urology Turkey: Ateş Kadıoğlu • Yayın türü / Publication Type: Yerel süreli / Local periodical • Basım yeri / Printed at: Matsis Matbaa Hizmetleri San. ve Tic. Ltd. Şti. Tevfikbey Mah. Dr. Ali Demir Cad. No: 51 Sefaköy, İstanbul, Turkey (+90 212 624 21 11) • Basım tarihi / Printing Date: Ağustos 2017 / August 2017 • Türk Üroloji Derneği tarafından yayınlanmaktadır / Published by Turkish Association of Urology of Turkey, Prof. Nurettin Oktem Sok. Lale Palas Apt. No: 18/2, 34382 Sisli, Istanbul (+90 212 232 46 89)

Publisher İbrahim KARA

Publication Director Ali ŞAHİN

Deputy Publication Director Gökhan ÇİMEN

Publication Coordinators Betül ÇİMEN Zeynep YAKIŞIRER Gizem KAYAN Melike Buse ŞENAY Özlem ÇAKMAK Ceren ALĞIN Okan AYDOĞAN

Project Coordinato Hakan ERTEN

Project Assistants Aylin Atalay Şükriye YILMAZ Cansu ERDOĞAN Graphics Department Ünal ÖZER Neslihan YAMAN Deniz DURAN

Address: Büyükdere Cad. No: 105/9 34394 Mecidiyeköy, Şişli-İstanbul, Turkey Phone: +90 212 217 17 00 Fax: +90 212 217 22 92 E-mail: info@avesyayincilik.com



JOURNAL OF UROLOGY

International Editorial Board

Per-Ander ABRAHAMSSON Department of Urology, School of Medicine, Malmö University, Malmö, Sweden

Ziya AKÇETİN Gronau and Erlangen-Nürnberg University, Germany

Peter ALKEN Department of Urology, Heidelberg Medical School, Ruprect Karls University, Mannhein, Germany

Barış ALTAY Department of Urology, School of Medicine, Ege University, İzmir, Turkey

Haluk ANDER Department of Urology, School of Medicine, İstanbul University, İstanbul, Turkey

Dean ASSIMOS Department of Urology, School of Medicine, Alabama University, Alabama, USA

Ali ATAN Department of Urology, School of Medicine, Gazi University, Ankara, Turkey

Gopal H. BADLANI Long Island Jewish Medical Center, New York, USA

Derya BALBAY Department of Urology, İstanbul Memorial Hospital, İstanbul, Turkey

Murad BAŞAR Department of Urology, İstanbul Memorial Hospital, İstanbul, Turkey

Michael L. BLUTE Department of Urology, Mayo Clinic, Minnesota, USA

Guy BOGAERT Department of Urology, UZ Leuven University, Antwerp, Belgium

Selahittin ÇAYAN Department of Urology, School of Medicine, Mersin University, Mersin, Turkey

Serdar DEĞER Paracelsus Krankenhaus Ostfildern, Germany **Collin P. DINNEY** Department of Urology, University of Texas MD Anderson Cancer Center, Houston, Texas, USA

Michael E. DISANTO Department of Urology, Albert Einstein College of Medicine of Yeshiva University, Bronx, NY, USA

Bob DJAVAN Department of Urology, NYU Langone Medical Center, New York, USA

Shin EGAWA Department of Urology, Jikei University School of Medicine, Tokyo, Japan

Tibet ERDOĞRU Department of Urology, Memorial Ataşehir Hospital, İstanbul, Turkey

Bülent EROL İstanbul Medeniyet University Göztepe Training and Research Hospital, İstanbul, Turkey

Randy FAGIN Texas Institute for Robotic Surgery, Texas, USA

John M. FITZPATRICK Department of Urology, Mater Misericordiae University, Dublin, Ireland

Rüştü Cankon GERMİYANOĞLU Department of Urology, School of Medicine, Ondokuz Mayıs University, Samsun, Turkey

Selçuk GÜVEN Department of Urology, School of Medicine, Medipol Hospital, İstanbul, Turkey

H. Barton GROSSMAN Department of Urology, University of Texas M. D. Anderson Cancer Center, Houston, TX, USA

Sender HERSCHORN Department of Urology, University of Toronto, Toronto, Ontario, Canada

Didier JACOMIN Department of Urology, Hospital Civil, Strasbourg, France

Klaus Peter JUNEMANN Department of Urology and Paediatric Urology, Keil Campus of University Hospital Schleswig-Holstein, Kiel, Germany





Ateş KADIOĞLU

Department of Urology, School of Medicine, İstanbul University, İstanbul, Turkey

Muammer KENDİRCİ Department of Urology, İstinye University School of Medicine, Liv Hospital Ulus, İstanbul, Turkey

Alim KOŞAR Department of Urology, Süleyman Demirel University School of Medicine, Isparta, Turkey

Martin KOYLE Division of Urology, Seattle Children's Hospital, Seattle, WA, USA

Sanjay Balwant KULKARNI Kulkarni School of Urethral Surgery, Pune, India

Michael MARBERGER Department of Urology, Vienna Medical University, Vienna, Austria

Ahmet Yaser MÜSLÜMANOĞLU Department of Urology, Ministry Health Bağcılar Education and Research Hospital, Bağcılar, Turkey

Oktay NAZLI Department of Urology, Ege University School of Medicine, İzmir, Turkey

Victor NITTI Department of Urology, School of Medicine, New York University, New York, USA

Yaşar ÖZGÖK

The Board of Trustees, Turkish Air Force, Ankara, Turkey

Anup PATEL Nationwide Children's Hospital and The Ohio State University College of Medicine Columbus, OH, USA

Louis L. PISTERS Department of Urology, MD Anderson Cancer Center, Houston, Texas, USA

Hein Van POPPEL Department of Urology, University Hospitals Leuven, Leuven, Belgium

Glenn PREMINGER Division of Urologic Surgery, Duke University Medical Center, Durham, NC, USA

Berkan REŞORLU Department of Urology, Ondokuz Mayıs University School of Medicine, Samsun, Turkey

Kemal SARICA Department of Urology, Lütfi Kırdar Kartal Teaching and Research Hospital, İstanbul, Turkey

Paul F. SCHELLHAMMER

Department of Urology, Eastern Virginia Medical School of Virginia, Norfolk, VA, USA

Ilker SEÇKİNER Department of Urology, Gaziantep University School of Medicine, Gaziantep, Turkey

Ajay K. SINGLA Department of Urology, School of Medicine, Toledo University, Ohio, USA

Andrea TASCA Department of Urology, San Bortolo Hospital, Vicenza, Italy

Ali Ihsan TAŞÇI Department of Urology, Bakırköy Dr. Sadi Konuk Education Hospital, İstanbul, Turkey

Hans-Göran TISELIUS

Division of Urology, Department of Science, Intervention and Technology, Karolinska Institute, Stockholm, Sweden

Murat TUNÇ

Department of Urology, School of Medicine, İstanbul University, İstanbul, Turkey

Burak TURNA

Department of Urology, School of Medicine, Ege University, İzmir, Turkey

Kadir TÜRKÖLMEZ

Department of Urology, School of Medicine, Ankara University, Ankara, Turkey

Mustafa USTA

Department of Urology, School of Medicine, Akdeniz University, Antalya, Turkey

Ali ÜNSAL

Department of Urology, School of Medicine, Gazi University, Ankara, Turkey

Ayhan VERİT

Clinic of Urology, Fatih Sultan Mehmet Training and Research Hospital, İstanbul, Turkey


Wolfgang WEIDNER Department of Urology, Justus Liebig University, Giessen, Germany

M. Önder YAMAN

Department of Urology, School of Medicine, Ankara University, Ankara, Turkey

Selçuk YÜCEL

Department of Urology, School of Medicine, Akdeniz University, Antalya, Turkey



Turkish Journal of Urology (Turk J Urol) is the scientific, peer reviewed, open access publication of the Turkish Association of Urology. The journal is a quarterly publication, published on March, June, September, and December.

The aim of the Turkish Journal of Urology is to contribute to the literature by publishing scientifically high-quality research articles as well as reviews, editorials, letters to the editor and case reports.

The journal's target audience includes, urology specialists, medical specialty fellows and other specialists and practitioners who are interested in the field of urology.

The editorial and publication processes of the journal are shaped in accordance with the guidelines of the International Committee of Medical Journal Editors (ICMJE), World Association of Medical Editors (WAME), Council of Science Editors (CSE), Committee on Publication Ethics (COPE), European Association of Science Editors (EASE), and National Information Standards Organization (NISO). The journal is in conformity with the Principles of Transparency and Best Practice in Scholarly Publishing (doaj.org/bestpractice).

Turkish Journal of Urology is currently indexed/abstracted by- PubMed Central, Web of Science-Emerging Sources Citation Index, TUBITAK ULAKBIM TR Index, Scopus, DOAJ, HINARI, EBSCO, CINAHL, GALE and ProQuest.

Processing and publication are free of charge with the journal. No fees are requested from the authors at any point throughout the evaluation and publication process. All manuscripts must be submitted via the online submission system, which is available at www.turkurolojidergisi.com. The journal guidelines, technical information, and the required forms are available on the journal's web page.

All expenses of the journal are covered by the Turkish Association of Urology. Potential advertisers should contact the Editorial Office. Advertisement images are published only upon the Editor-in-Chief's approval.

Statements or opinions expressed in the manuscripts published in the journal reflect the views of the author(s) and not the opinions of the Turkish Association of Urology, editors, editorial board, and/or publisher; the editors, editorial board, and publisher disclaim any responsibility or liability for such materials.

All published content is available online, free of charge at www.turkurolojidergisi.com. Printed copies of the journal are distributed to the members of the Turkish Association of Urology, free of charge.

Turkish Association of Urology holds the international copyright of all the content published in the journal.

The journal is printed on an acid-free paper

(∞)

Editor in Chief: Murat Bozlu Address: Mersin Üniversitesi Tıp Fakültesi, Üroloji Anabilim Dalı, Mersin, Turkey Phone: +90 324 241 00 00 (Extension: 1390) Fax: +90 324 241 00 98 E-mail: muratbozlu@yahoo.com

Publisher: AVES Address: Büyükdere Cad., 105/9 34394 Mecidiyeköy, Şişli, İstanbul, Turkey Phone: +90 212 217 17 00 Fax: +90 212 217 22 92 E-mail: info@avesyayincilik.com Web page: www.avesyayincilik.com



Turkish Journal of Urology (Turk J Urol) is the scientific, peer reviewed, open access publication of the Turkish Association of Urology. The journal is a quarterly publication, published on

The aim of the Turkish Journal of Urology is to contribute to the literature by publishing scientifically high-quality research articles as well as reviews, editorials, letters to the editor and case reports.

March, June, September, and December.

The journal's target audience includes, urology specialists, medical specialty fellows and other specialists and practitioners who are interested in the field of urology.

The editorial and publication processes of the journal are shaped in accordance with the guidelines of the International Council of Medical Journal Editors (ICMJE), the World Association of Medical Editors (WAME), the Council of Science Editors (CSE), the Committee on Publication Ethics (COPE), the European Association of Science Editors (EASE), and National Information Standards Organization (NISO). The journal conforms to the Principles of Transparency and Best Practice in Scholarly Publishing (doaj.org/bestpractice).

Originality, high scientific quality, and citation potential are the most important criteria for a manuscript to be accepted for publication. Manuscripts submitted for evaluation should not have been previously presented or already published in an electronic or printed medium. The journal should be informed of manuscripts that have been submitted to another journal for evaluation and rejected for publication. The submission of previous reviewer reports will expedite the evaluation process. Manuscripts that have been presented in a meeting should be submitted with detailed information on the organization, including the name, date, and location of the organization.

Manuscripts submitted to the Turkish Journal of Urology will go through a double-blind peer-review process. Each submission will be reviewed by at least two external, independent peer reviewers who are experts in their fields in order to ensure an unbiased evaluation process. The editorial board will invite an external and independent editor to manage the evaluation processes of manuscripts submitted by editors or by the editorial board members of the journal. The Editor in Chief is the final authority in the decision-making process for all submissions. An approval of research protocols by the Ethics Committee in accordance with international agreements (World Medical Association Declaration of Helsinki "Ethical Principles for Medical Research Involving Human Subjects," amended in October 2013, www.wma.net) is required for experimental, clinical, and drug studies and for some case reports. If required, ethics committee reports or an equivalent official document will be requested from the authors. For manuscripts concerning experimental research on humans, a statement should be included that shows that written informed consent of patients and volunteers was obtained following a detailed explanation of the procedures that they may undergo. For studies carried out on animals, the measures taken to prevent pain and suffering of the animals should be stated clearly. Information on patient consent, the name of the ethics committee, and the ethics committee approval number should also be stated in the Material and methods section of the manuscript. It is the authors' responsibility to carefully protect the patients' anonymity. For photographs that may reveal the identity of the patients, releases signed by the patient or their legal representative should be enclosed.


All submissions are screened by a similarity detection software (iThenticate by CrossCheck).

In the event of alleged or suspected research misconduct, e.g., plagiarism, citation manipulation, and data falsification/fabrication, the Editorial Board will follow and act in accordance with COPE guidelines.

Each individual listed as an author should fulfill the authorship criteria recommended by the International Committee of Medical Journal Editors

(ICMJE - www.icmje.org). The ICMJE recommends that authorship be based on the following 4 criteria:

- 1 Substantial contributions to the conception or design of the work; or the acquisition, analysis, or interpretation of data for the work; AND
- 2 Drafting the work or revising it critically for important intellectual content; AND
- 3 Final approval of the version to be published; AND
- 4 Agreement to be accountable for all aspects of the work in ensuring that questions related to the accuracy or integrity



of any part of the work are appropriately investigated and resolved.

In addition to being accountable for the parts of the work he/ she has done, an author should be able to identify which coauthors are responsible for specific other parts of the work. In addition, authors should have confidence in the integrity of the contributions of their co-authors.

All those designated as authors should meet all four criteria for authorship, and all who meet the four criteria should be identified as authors. Those who do not meet all four criteria should be acknowledged in the title page of the manuscript.

Turkish Journal of Urology requires corresponding authors to submit a signed and scanned version of the authorship contribution form (available for download through www.turkishjournalofurology.com) during the initial submission process in order to act appropriately on authorship rights and to prevent ghost or honorary authorship. If the editorial board suspects a case of "gift authorship," the submission will be rejected without further review. As part of the submission of the manuscript, the corresponding author should also send a short statement declaring that he/she accepts to undertake all the responsibility for authorship during the submission and review stages of the manuscript.

Turkish Journal of Urology requires and encourages the authors and the individuals involved in the evaluation process of submitted manuscripts to disclose any existing or potential conflicts of interests, including financial, consultant, and institutional, that might lead to potential bias or a conflict of interest. Any financial grants or other support received for a submitted study from individuals or institutions should be disclosed to the Editorial Board. To disclose a potential conflict of interest, the ICMJE Potential Conflict of Interest Disclosure Form should be filled in and submitted by all contributing authors. Cases of a potential conflict of interest of the editors, authors, or reviewers are resolved by the journal's Editorial Board within the scope of COPE and ICMJE guidelines.

The Editorial Board of the journal handles all appeal and complaint cases within the scope of COPE guidelines. In such cases, authors should get in direct contact with the editorial office regarding their appeals and complaints. When needed, an ombudsperson may be assigned to resolve cases that cannot be resolved internally. The Editor in Chief is the final authority in the decision-making process for all appeals and complaints.

When submitting a manuscript to the Turkish Journal of Urology, authors accept to assign the copyright of their manuscript to the Turkish Association of Urology. If rejected for publication, the copyright of the manuscript will be assigned back to the authors. Turkish Journal of Urology requires each submission to be accompanied by a Copyright Transfer Form (available for download at www.turkishjournalofurology.com). When using previously published content, including figures, tables, or any other material in both print and electronic formats, authors must obtain permission from the copyright holder. Legal, financial and criminal liabilities in this regard belong to the author(s).

Statements or opinions expressed in the manuscripts published in Turkish Journal of Urology reflect the views of the author(s) and not the opinions of the editors, the editorial board, or the publisher; the editors, the editorial board, and the publisher disclaim any responsibility or liability for such materials. The final responsibility in regard to the published content rests with the authors.

MANUSCRIPT PREPARATION

The manuscripts should be prepared in accordance with ICMJE-Recommendations for the Conduct, Reporting, Editing, and Publication of Scholarly Work in Medical Journals (updated in December 2016 - http://www.icmje.org/icmje-recommendations.pdf). Authors are required to prepare manuscripts in accordance with the CONSORT guidelines for randomized research studies, STROBE guidelines for observational original research studies, STARD guidelines for studies on diagnostic accuracy, PRISMA guidelines for systematic reviews and meta-analysis, ARRIVE guidelines for experimental animal studies, and TREND guidelines for non-randomized public behavior.

Manuscripts can only be submitted through the journal's online manuscript submission and evaluation system, available at www.turkishjournalofurology.com. Manuscripts submitted via any other medium will not be evaluated.

Manuscripts submitted to the journal will first go through a technical evaluation process where the editorial office staff will ensure that the manuscript has been prepared and submitted in accordance with the journal's guidelines. Submissions that do



not conform to the journal's guidelines will be returned to the submitting author with technical correction requests.

Authors are required to submit the following:

- Copyright Transfer Form,
- Author Contributions Form, and
- ICMJE Potential Conflict of Interest Disclosure Form (should be filled in by all contributing authors)

during the initial submission. These forms are available for download at www.turkishjournalofurology.com.

Preparation of the Manuscript

Title page: A separate title page should be submitted with all submissions and this page should include:

- The full title of the manuscript as well as a short title (running head) of no more than 50 characters,
- Name(s), affiliations, and highest academic degree(s) of the author(s),
- Grant information and detailed information on the other sources of support,
- Name, address, telephone (including the mobile phone number) and fax numbers, and email address of the corresponding author,
- Acknowledgment of the individuals who contributed to the preparation of the manuscript but who do not fulfill the authorship criteria.

Abstract: An abstract should be submitted with all submissions except for Letters to the Editor. Submitting a Turkish abstract is not compulsory for international authors. The abstract of Original Articles should be structured with subheadings (Objective, Material and methods, Results, and Conclusion). Please check Table 1 below for word count specifications.

Keywords: Each submission must be accompanied by a minimum of three to a maximum of six keywords for subject indexing at the end of the abstract. The keywords should be listed in full without abbreviations. The keywords should be selected from the National Library of Medicine, Medical Subject Headings database (https://www.nlm.nih.gov/mesh/MBrowser.html).

Manuscript Types

Original Articles: This is the most important type of article since it provides new information based on original research.

The main text of original articles should be structured with Introduction, Material and methods, Results, and Discussion subheadings. Please check Table 1 for the limitations for Original Articles.

Statistical analysis to support conclusions is usually necessary. Statistical analyses must be conducted in accordance with international statistical reporting standards (Altman DG, Gore SM, Gardner MJ, Pocock SJ. Statistical guidelines for contributors to medical journals. Br Med J 1983: 7; 1489-93). Information on statistical analyses should be provided with a separate subheading under the Materials and Methods section and the statistical software that was used during the process must be specified.

Units should be prepared in accordance with the International System of Units (SI).

Editorial Comments: Editorial comments aim to provide a brief critical commentary by reviewers with expertise or with high reputation in the topic of the research article published in the journal. Authors are selected and invited by the journal to provide such comments. Abstract, Keywords, and Tables, Figures, Images, and other media are not included.

Review Articles: Reviews prepared by authors who have extensive knowledge on a particular field and whose scientific background has been translated into a high volume of publications with a high citation potential are welcomed. These authors may even be invited by the journal. Reviews should describe, discuss, and evaluate the current level of knowledge of a topic in clinical practice and should guide future studies. The main text should contain Introduction, Clinical and Research Consequences, and Conclusion sections. Please check Table 1 for the limitations for Review Articles.

Case Reports: There is limited space for case reports in the journal and reports on rare cases or conditions that constitute challenges in diagnosis and treatment, those offering new therapies or revealing knowledge not included in the literature, and interesting and educative case reports are accepted for publication. The text should include Introduction, Case presentation, and Discussion subheadings. Please check Table 1 for the limitations for Case Reports.

Letters to the Editor: This type of manuscript discusses important parts, overlooked aspects, or lacking parts of a previously



published article. Articles on subjects within the scope of the journal that might attract the readers' attention, particularly educative cases, may also be submitted in the form of a "Letter to the Editor." Readers can also present their comments on the published manuscripts in the form of a "Letter to the Editor." Abstract, Keywords, and Tables, Figures, Images, and other media should not be included. The text should be unstructured. The manuscript that is being commented on must be properly cited within this manuscript.

Table. Limitations for each manuscript type

| Type of manuscript | Author Limit* | Word limit | | Reference limit | Table limit | Figure limit |
|-----------------------|------------------|---------------|---------------------|--------------------|----------------|-----------------------------|
| Original Article | 6 | 3500 | 250 (Structured) | 30 | 6 | 7 or tatal of 15 images |
| Review Article | 2 | 5000 | 250 | 50 | 6 | 10 or total of 20 images |
| Case Report | 4 | 1500 | 200 | 15 | No tables | 10 or total of 20 images |
| Letter to the Editor | 4 | 500 | No abstract | 5 | No tables | No media |

* If the number authors exceeds the limits, correspondent author should contact Editorial Office with a completed 'Authorship Contribution Letter'.

Tables

Tables should be included in the main document, presented after the reference list, and they should be numbered consecutively in the order they are referred to within the main text. A descriptive title must be placed above the tables. Abbreviations used in the tables should be defined below the tables by footnotes (even if they are defined within the main text). Tables should be created using the "insert table" command of the word processing software and they should be arranged clearly to provide easy reading. Data presented in the tables should not be a repetition of the data presented within the main text but should be supporting the main text.

Figures and Figure Legends

Figures, graphics, and photographs should be submitted as separate files (in TIFF or JPEG format) through the submission system. The files should not be embedded in a Word document or the main document. When there are figure subunits, the subunits should not be merged to form a single image. Each subunit should be submitted separately through the submission system. Images should not be labeled (a, b, c, etc.) to indicate figure subunits. Thick and thin arrows, arrowheads, stars, asterisks, and similar marks can be used on the images to support figure legends. All information that may indicate an individual or institution should be omitted from the submitted images to ensure a blind evaluation process. The minimum resolution of each submitted figure should be 300 DPI. To prevent delays in the evaluation process, all submitted figures should be clear in resolution and large in size (minimum dimensions: 100×100 mm). Figure legends should be listed at the end of the main document.

All acronyms and abbreviations used in the manuscript should be defined at first use, both in the abstract and in the main text. The abbreviation should be provided in parentheses following the definition.

When a drug, product, hardware, or software program is mentioned within the main text, product information, including the name of the product, the producer of the product, and city and the country of the company (including the state if in USA), should be provided in parentheses in the following format: "Discovery St PET/CT scanner (General Electric, Milwaukee, WI, USA)"

All references, tables, and figures should be referred to within the main text, and they should be numbered consecutively in the order they are referred to within the main text.

Limitations, drawbacks, and the shortcomings of original articles should be mentioned in the Discussion section before the conclusion paragraph.

References

While citing publications, preference should be given to the latest, most up-to-date publications. If an ahead-of-print publication is cited, the DOI number should be provided. Authors are responsible for the accuracy of references. References should be cited in brackets within the main text. Journal titles should be abbreviated in accordance with the journal abbreviations in Index Medicus/MEDLINE/PubMed. When there are six or fewer authors, all authors should be listed. If there are seven or more authors, the first six authors should be listed followed by "et al." In the main text of the manuscript, references should be cited



using Arabic numbers in square brackets and superscript characters. The reference styles for different types of publications are presented in the following examples.

Journal Article: Sezen SF, Lagoda G, Burnett AL. Role of immunophilins in recovery of erectile function after cavernous nevre injury. J Sex Med 2009;6:340-6.

Book Section: Suh KN, Keystone JS. Malaria and babesiosis. Gorbach SL, Barlett JG, Blacklow NR, editors. Infectious Diseases. Philadelphia: Lippincott Williams; 2004.p.2290-308.

Books with a Single Author: Sweetman SC. Martindale the Complete Drug Reference. 34th ed. London: Pharmaceutical Press; 2005.

Editor(s) as Author: Huizing EH, de Groot JAM, editors. Functional reconstructive nasal surgery. Stuttgart-New York: Thieme; 2003.

Conference Proceedings: Bengisson S. Sothemin BG. Enforcement of data protection, privacy and security in medical informatics. In: Lun KC, Degoulet P, Piemme TE, Rienhoff O, editors. MEDINFO 92. Proceedings of the 7th World Congress on Medical Informatics; 1992 Sept 6-10; Geneva, Switzerland. Amsterdam: North-Holland; 1992. pp.1561-5.

Scientific or Technical Report: Cusick M, Chew EY, Hoogwerf B, Agrón E, Wu L, Lindley A, et al. Early Treatment Diabetic Retinopathy Study Research Group. Risk factors for renal replacement therapy in the Early Treatment Diabetic Retinopathy Study (ETDRS), Early Treatment Diabetic Retinopathy Study Kidney Int: 2004. Report No: 26.

Thesis: Yılmaz B. Ankara Üniversitesindeki Öğrencilerin Beslenme Durumları, Fiziksel Aktiviteleri ve Beden Kitle İndeksleri Kan Lipidleri Arasındaki Ilişkiler. H.Ü. Sağlık Bilimleri Enstitüsü, Doktora Tezi. 2007.

Manuscripts Accepted for Publication, Not Published Yet: Slots J. The microflora of black stain on human primary teeth. Scand J Dent Res. 1974.

Epub Ahead of Print Articles: Cai L, Yeh BM, Westphalen AC, Roberts JP, Wang ZJ. Adult living donor liver imaging. Diagn

Interv Radiol. 2016 Feb 24. doi: 10.5152/dir.2016.15323. [Epub ahead of print].

Manuscripts Published in Electronic Format: Morse SS. Factors in the emergence of infectious diseases. Emerg Infect Dis (serial online) 1995 Jan-Mar (cited 1996 June 5): 1(1): (24 screens). Available from: URL: http://www.cdc.gov/ncidodlEID/ cid.htm.

REVISIONS

When submitting a revised version of a paper, the author must submit a detailed "Response to the reviewers" that states point by point how each issue raised by the reviewers has been covered and where it can be found (each reviewer's comment, followed by the author's reply and line numbers where the changes have been made) as well as an annotated copy of the main document. Revised manuscripts must be submitted within 30 days from the date of the decision letter. If the revised version of the manuscript is not submitted within the allocated time, the revision option may be canceled. If the submitting author(s) believe that additional time is required, they should request this extension before the initial 30-day period is over.

Accepted manuscripts are copy-edited for grammar, punctuation, and format. Once the publication process of a manuscript is completed, it is published online on the journal's webpage as an ahead-of-print publication before it is included in its scheduled issue. A PDF proof of the accepted manuscript is sent to the corresponding author and their publication approval is requested within 2 days of their receipt of the proof.

Editor in Chief: Murat Bozlu Address: Mersin Üniversitesi Tıp Fakültesi, Üroloji Anabilim Dalı, Mersin, Turkey Phone: +90 324 241 00 00 (Extension: 1390) Fax: +90 324 241 00 98 E-mail: muratbozlu@yahoo.com


Publisher: AVES Address: Büyükdere Cad., 105/9 34394 Mecidiyeköy, Şişli, İstanbul, Turkey Phone: +90 212 217 17 00 Fax: +90 212 217 22 92 E-mail: info@avesyayincilik.com Web page: www.avesyayincilik.com



SYSTEMATIC REVIEW

Andrology

| Mystery and realities of phalloplasty: a systematic review Selçuk Sarıkaya, David John Ralph | 229 |
|---|-----|
| INVITED REVIEWS | |
| Urooncology Score 3 prostate lesions: a gray zone for PI-RADS v2 Michele Scialpi, Eugenio Martorana, Maria Cristina Aisa, Valeria Rondoni, Alfredo D'Andrea, Giampaolo Bianchi | 237 |
| Pediatric Urology Update on the novel management and future paternity situation in adolescents with varicocele <i>Selahittin Çayan, Murat Bozlu, Erdem Akbay</i> | 241 |
| Andrology Erectile dysfunction in the elderly male Mehmet Ilker Gökçe, Önder Yaman | 247 |
| Endourology Retrograde intrarenal surgery for renal stones - Part 2 Özcan Kılıç, Murat Akand, Ben Van Cleynenbreugel | 252 |
| ORIGINAL ARTICLES | |
| Andrology Evaluation of the diagnostic efficacy of strain elastography in infertile population with normal and abnormal semen parameters Faruk Küçükdurmaz, Mehmet Akif Sarıca, Özcan Emre, Murat Baykara, Betül Kızıldağ, Sefa Resim | 261 |
| Urooncology Ductal variant of prostate adenocarcinoma harbor Xenotropic murine leukemia virus related virus (XMRV) infection: a novel finding in subtype of prostate cancer Faraz Ahmed Baig, Talat Mirza, Amna Hamid, Serajuddaula Syed, Qamar Jamal | 268 |
| Maintenance treatment with gemcitabine have a promising activity on metastatic bladder cancer survival Tülay Kuş, Gökmen Aktaş | 273 |
| A pilot study assessing the association between paraoxonase 1 gene polymorphism and prostate cancer Nihat Uluocak, Doğan Atılgan, Bekir Süha Parlaktaş, Fikret Erdemir, Ömer Ateş | 279 |
| Association between systemic inflammation and serum prostate-specific antigen in a healthy Korean population Jonghyun Yun, Hyunyoung Lee, Wonjae Yang | 284 |
| Low free and bioavailable testosterone levels may predict pathologically-proven high-risk prostate cancer: a prospective, clinical trial Göksel Bayar, Hakan Şirin, Mustafa Aydın, Ayşim Özağarı, Orhan Tanrıverdi, Mustafa Kadıhasanoğlu, Muammer Kendirci | 289 |




| Longer biopsy cores do not increase prostate cancer detection rate: A large-scale cohort study refuting cut-off values indicated in the literature Hasan Yılmaz, Ufuk Yavuz, Murat Üstüner, Seyfettin Çiftçi, Hikmet Yaşar, Bahar Müezzinoğlu, Ali Kemal Uslubaş, Özdal Dillioğlugil | 297 |
|---|-----|
| Endourology | |
| Factors associated with postoperative pain after retrograde intrarenal surgery for kidney stones Ural Oğuz, Tolga Şahin, Çağrı Şenocak, Ekrem Özyuvalı, Ömer Faruk Bozkurt, Berkan Reşorlu, Ali Ünsal | 303 |
| Flouroscopy-free technique is safe and feasible in retrograde intrarenal surgery for renal stones Hacı İbrahim Çimen, Fikret Halis, Hasan Salih Sağlam, Ahmet Gökçe | 309 |
| Laparoscopy | |
| Laparoscopic ureteral reimplantation with Boari flap for the management of long- segment ureteral defect: A case series with review of the literature | 313 |
| Ankur Bansal, Rahul Janak Sinha, Ankur Jhanwar, Gaurav Prakash, Bimalesh Purkait, Vishwajeet Singh | |
| Laparoscopic transperitoneal and retroperitoneal simple nephrectomy: The impact of etiological factors of the results of surgical treatment Rauf Naghiyev, Sudeyf Imamverdiyev, Elchin Efendiyev, Öner Şanlı | 319 |
| General Urology | |
| The predictive value of platelet to lymphocyte and neutrophil to lymphocyte ratio in determining urethral stricture after transurethral resection of prostate Murat Gül, Emre Altıntaş, Mehmet Kaynar, Muhammet Serdar Buğday, Serdar Göktaş | 325 |
| Preliminary feasibility study of a new method of hypothermia in an experimental canine model İbrahim Ünal Sert, Murat Akand, Özcan Kılıç, Nuri Yavru, Ersan Bulut | 330 |
| Giant hydronephrosis: still a reality! Kawaljit Singh Kaura, Manoj Kumar, Ashok Kr Sokhal, Ashok Kr Gupta, Bimalesh Purkait, Durgesh Saini, Satyanarayan Sankhwar | 337 |
| Isolation and in vitro cultivation of human urine-derived cells: an alternative stem cell source Seçil Erden Tayhan, Gönül Tezcan Keleş, İsmet Topçu, Erol Mir, Saime İsmet Deliloğlu Gürhan | 345 |
| Does site of buccal mucosa graft for bulbar urethra stricture affect outcome? A comparative analysis of ventral, dorso-lateral and dorsal buccal mucosa graft augmentation urethroplasty Hemant R. Pathak, Tarunkumar Prakash Jain, Sachin A. Bhujbal, Kunal R. Meshram, Chetan Gadekar, Sandesh Parab | 350 |

Pediatric Urology

Our experiences with robot- assisted laparoscopic surgery in pediatric patients: the first case series from Turkey 355 Yusuf Kibar, Serdar Yalçın, Engin Kaya, Burak Köprü, Turgay Ebiloğlu, Giray Ergin, Hüseyin Tomruk



| Effective predictors for surgical decision in antenatal hydronephrosis: a prospective multiparameter analysis İsa Kıllı, Dinçer Avlan, Hakan Taşkınlar, Pınar Pelin Kara, Feramuz Demir Apaydın, Ali Delibaş, Ali Nayci | 361 |
|--|-----|
| Urinary Infection Using negative pressure therapy for improving skin graft taking on genital area defects following Fournier gangrene <i>Erkan Orhan, Dilek Şenen</i> | 366 |
| SURGICAL TECHNIQUE | |
| Endourology New surgical technique applied with urological instruments in bilobar multiple hepatolithiasis: Ultra-mini percutaneous hepatolithotomy Ahmet Öztürk, Mehmet Giray Sönmez, Süleyman Bakdık, Yunus Emre Göger, Mehmet Serkan Özkent, Faruk Aksoy, Metin Belviranlı | 371 |
| CASE REPORTS | |
| Urooncology Renal angiomyoadenomatous tumour P. S. Jayalakshmy, Merin Jose, Feroze M., Rajesh K. Kumar | 378 |
| Granular cell tumor of the urinary bladder Recep Bedir, Rukiye Yılmaz, Oğuzhan Özdemir, Hakkı Uzun | 383 |
| Endourology Removal of a retroperitoneal foreign body through single port laparoscopy using nephroscope İsmail Başıbüyük, Muhammed Tosun, Senad Kalkan, Abdulkadir Tepeler | 386 |
| General Urology | |
| DiGeorge Syndrome Associated with Azoospermia: First case in the literature Ayşegül Özcan, Yavuz Şahin | 390 |



Dear Colleagues,

We are saying "hello" to you with September 2017 issue of *Turkish Journal of Urology* included in the "Urology Green List" (https://urologygreenlist.wordpress.com) within the frame of Emerging Sources Citation Index (ESCI) which is a new version of Web of Science and PubMed Central that is very closely followed by academicians. This issue of our journal contains 29 studies encompassing various fields of urology as andrology, urooncology, endourology, pediatric urology, laparoscopic interventions, urinary infection, and general urology which will attract your attention. We thank all authors who allow sharing of their precious articles by all investigators through prestigious indices as PubMed Central and ESCI.

This issue contains a total of five review articles encompassing firstly a systematic overview, and then involving fields of andrology, urooncology, pediatric urology, and endourology. We are getting updated information about functional, and esthetic outcomes of falloplasty with a systematic review entitled "Mystery and Realities of Falloplasty" written by Selçuk Sarıkaya and David John Ralph. I believe that researchers closely interested in the diagnostic value of MRI in prostate cancer will attentively read the review article entitled "Score 3 Prostate Lesions; a gray zone for PI-RADS v2" written by Michele Scialpi et al. from Universities of Perugia, Modena, and Naples. In the review article, and meta-analysis entitled "Update on the Novel Management and Future Paternity Situation in Adolescents with Varicocele" written by Çayan et al. the authors give the message indicating 2.42 times increased paternity rates in adolescents who underwent microsurgical varicocelectomy relative to the control group. In a review article entitled "Erectile dysfunction in the Elderly Men" written by Mehmet İlker Gökçe and Önder Yaman, the authors are emphasizing age-related changes in men, and make important recommendations for the evaluation, and treatment of the patients. I believe that you will read the second part of the review article "Retrograde Intrarenal Surgery for Renal Stones" written by Van Cleynenbreugel et al. with great interest.

I want to remind you again that 26th National Congress of Urology will be realized between 12, and 15 October 2017 in Girne, Turkish Republic of Northern Cyprus. I would like you to know that we are anticipating to see your articles with higher scientific quality, and increased potential for receiving citation especially prepared for the presentation at the congress, in our journal. Indeed recently, as is brought to your attention, researchers who have written papers with higher citation impact both in the national, and international arena have shown increased interest in our journal. I believe this interest of the researchers who are writing articles with higher citation impact will bring our journal to the levels it deserves in near future.

With Respect

Murat Bozlu, MD Professor of Urology Editor in Chief